

ANTENNAS | DASH SERIES, SMART METER ANTENNA

DASH-3

Ultra low profile smart meter/M2M/IoT antenna, 400MHz - 510MHz









x Mb/s















- Smart Meter, M2M, IoT antenna
- Futureproof wideband LTE antenna
- Backwards compatible with 3G and 2G technologies
- Increased connectivity stability
- LoRa 433 MHz
- CDMA 450 MHz
- NB-IoT/LTE-M 450 MHz



Product Overview

The DASH-3 antenna is purposefully designed for low profile requirements such as Smart Meters. This omni-directional antenna is suitable for indoor and outdoor use, typically mounted on the top or side of smart meter boxes. The DASH-3 antenna is designed with installation simplicity in mind, while covering the LTE frequency bands 400 – 510MHz. This antenna has a superior electrical performance over the 433MHz - 510MHz international bands for IoT, and can also be used for the whole 400MHz - 510MHz LTE/cellularCDMA bands.

Features

- Omni-directional antenna
- ISM frequency band
- Easy installation
- Stylish, but robust design
- Weather & vandal resistant

M2M and IoT Application areas

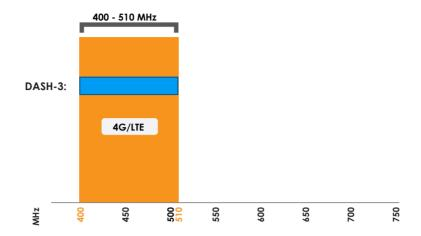
- Smart Utilities: Smart Power Metering, Gas & Water Metering
- Smart Buildings: Climate control, access control, security, irrigation
- Digital Signage
- Smart Environmental & Water Systems
- Warehouses & Logistic systems
- Industrial factory automation and M2M systems
- Farming & Agricultural M2M & IoT

Can be used with the following IoT technologies:

- LoRa 433MHz
- LTE-M/NB-IoT band 31, 72, 73
- CDMA 450

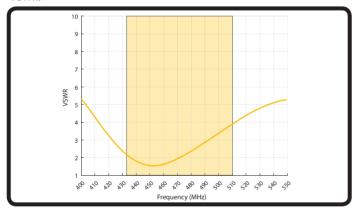




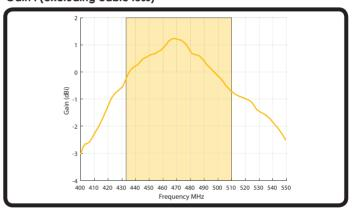


Antenna Performance Plots

VSWR:



Gain: (excluding cable loss)



Voltage Standing Wave Ratio (VSWR)

VSWR is a measure of how efficiently radio-frequency power is transmitted from a power source, through a transmission line, into a load. In an ideal system, 100% of the energy is transmitted which corresponds to a VSWR of 1:1.

The DASH-3 delivers superior performance with a VSWR of:

- < 2.2:1 @ 433 MHz
- < 2:1 @ 450 470 MHz

Gain* in dBi

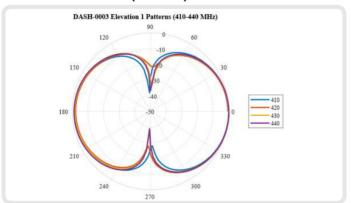
Gain @ 433 - 510 MHz:

1.2 dBi

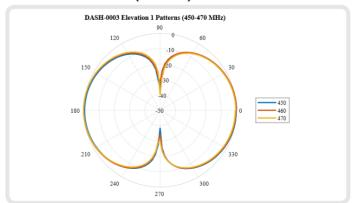
*Antenna gain measured with polarisation aligned standard antenna

Radiation Patterns - Antenna mounted vertically

Elevation: 410 - 440 MHz (side view)



Elevation: 450 - 470 MHz (side view)



Electrical Specifications

Connector:

DC Short:

Operating Frequency: 400 - 510 MHz Gain (Max): 1.2 dBi VSWR: < 2.2:1 @ 433 MHz < 2:1 @ 450-470 MHz Feed Power Handling: 10 W Input impedance: 50 Ohm (nominal) Polarisation: Linear Horizontal / Vertical Cable loss: 0.62dB/m @ 400 MHz Cable: RG 174 Cable length: 1m ±5%

Mechanical Specifications

Product Dimensions (L x W x D):

258mm x 34mm x 13mm
Packaging Material:

Poly bag
Packaged Dimensions:

265mm x 100mm x 15mm
Weight:

60g
Packaged Weight:

70g
Radome Material:

ABS/PC (Halogen Free)
Radome Colour:

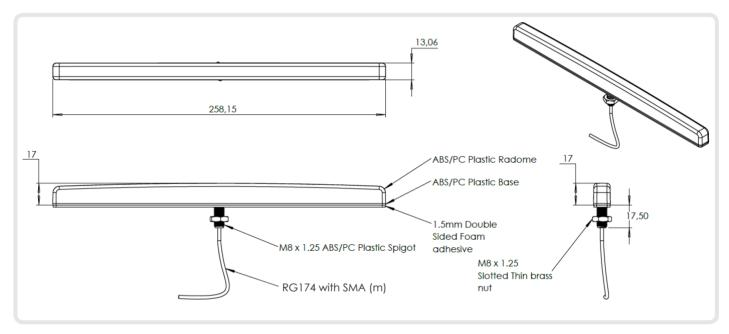
Cool Gray 1C
Mounting:

Adhesive backing &

M8 x 17mm spigot with M8 brass nut

Environmental Specifications

Wind Survival: 160 km/h
Temperature Range (Operating): -40°C to +75°C
Environmental Conditions: IP67 (excl. Spigot Mounting)
Operating Relative Humidity: Up to 98%
Storage Humidity: 5% to 95% non-condensing
Storage Temperature: -40°C to +75°C



SMA male

Yes

Certification Approvals and Standards

Cable Flammability rating: UL 94-HB

Water Ingress Protection Ratio/

Standard: IP 67 (NEMA 4X)
Impact resistance: IK 08

Salt Spray: MIL-STD 810F/ASTM B117
Product Safety: Complies with UL, CE, EN, CSA

and IEC standards

Ordering Information

Commercial name: DASH-3
Order Product Code: A-DASH-0003-V1
EAN number: 0707273470256









For more detailed information and availability in your region, visit our web site: www.poynting.tech

Contact Poynting

Poynting Antennas (Pty) Ltd - Head Office

Unit 4, N1 Industrial Park Landmarks Avenue, Samrand, 0157 South Africa

Phone: +27 (0) 12 657 0050 **E-mail:** sales@poynting.co.za

Poynting Europe

Regus Business Center Neue Messe Riem Kronstadler Straße 4 81677 München Germany

Phone: +49 89 208026538

E-mail: sales-europe@poynting.tech