Outdoor 802.11ax 2x2:2 Wi-Fi Access Point





Benefits

SIMPLICITY

RUCKUS' Outdoor APs make Wi-Fi deployments extremely simple to deploy with one-touch technologies like SmartMesh $^{\mathsf{m}}$.

STUNNING WI-FI PERFORMANCE

Extends coverage with patented BeamFlex* + adaptive antenna technology while mitigating interference by utilizing up to 64 directional antenna patterns.

GREAT OUTDOOR WI-FI

Experience high performance outdoor Wi-Fi 6 with IP-67 weather proofing.

MULTIPLE MANAGEMENT OPTIONS

Manage the T350 Series with physical or virtual controller appliances.

SERVE MORE DEVICES

Connect more devices simultaneously with two MU-MIMO spatial streams and concurrent dual-band 2.4/5GHz radios while also enhancing non-11ax device performance.

AUTOMATE OPTIMAL THROUGHPUT

ChannelFly® dynamic channel technology uses machine learning to automatically find the least congested channels. You always get the highest throughput the band can support.

MORE THAN WI-FI

Support services beyond Wi-Fi with <u>RUCKUS IoT Suite</u>, <u>Cloudpath</u> security and onboarding software, <u>SPoT</u> Wi-Fi locationing engine, and <u>SCI</u> network analytics.

Modern Wi-Fi device users expect reliable connectivity—anywhere, anytime. But in crowded outdoor venues with thousands of users and constant RF noise, they are often frustrated by poor coverage, dropped connections, and reduced data rates. These aggravating Wi-Fi experiences can easily translate to negative perceptions of the venue and the service provider, resulting in loss of business. The quality of the network experience becomes the "litmus test" for acceptance or rejection.

As the market leader in outdoor Wi-Fi deployments, RUCKUS knows that one AP solution cannot meet every possible challenge of varied and complex outdoor requirements. This is why the RUCKUS T350 Wi-Fi 6 series is designed with more variety than any other outdoor AP in the market today. Available with either internal omni-directional antennas or internal high-gain directional antenna models, the T350 Series uses patented RUCKUS antenna optimization and interference mitigation technologies to improve throughput, connection reliability, and deliver industry-leading Wi-Fi 6 performance to every connected client. At the same time, the T350 Series is designed for fast, simple installation with an ultra-lightweight, low profile, IP-67 rated enclosure that can stand up to the most challenging outdoor environments.

At RUCKUS, we know that outdoor AP deployments are especially challenging for installation and maintenance, which is why RUCKUS outdoor APs use a variety of technologies, like SmartMesh that help simplify outdoor AP deployment.

The RUCKUS T350 Series is perfect for high-density outdoor public venues such as airports, convention centers, plazas, malls, smart cities, and other dense urban environments. By providing a superior Wi-Fi experience to every user in high-density outdoor locations, venue operators can improve guest satisfaction and loyalty, deliver new kinds of wireless application services, and increase revenues.

The RUCKUS T350 Series incorporates patented technologies found only in the RUCKUS Wi-Fi portfolio.

- Extended coverage with patented BeamFlex+ utilizing multi-directional antenna patterns.
- Improve throughput with ChannelFly, which dynamically finds less congested Wi-Fi channels to

Whether you're deploying ten or ten thousand APs, the T350 Series is easy to manage through RUCKUS' appliance and virtual management options.

Outdoor 802.11ax 2x2:2 Wi-Fi Access Point

Access Point Antenna Pattern

RUCKUS' BeamFlex+ adaptive antennas allow the T350 AP to dynamically choose among a host of antenna patterns in real-time to establish the best possible connection with every device. This leads to:

- Better Wi-Fi coverage
- · Reduced RF interference

Traditional omni-directional antennas, found in generic access points, oversaturate the environment by needlessly radiating RF signals in all directions. In contrast, the RUCKUS BeamFlex+ adaptive antenna directs the radio signals per-device on a packet by-packet basis to optimize Wi-Fi coverage and capacity in real-time to support high device density environments. BeamFlex+ operates without the need for device feedback and hence can benefit even devices using legacy standards.

Figure 1. Example of Beamflex+ pattern

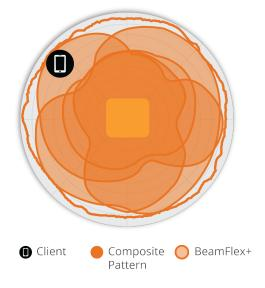


Figure 2. T350c/d 2.4GHz Azimuth Antenna Patterns



Figure 3. T350c/d 5GHz Azimuth Antenna Patterns



Figure 4. T350c/d 2.4GHz Elevation Antenna Patterns

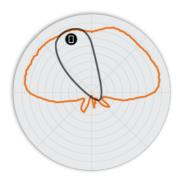
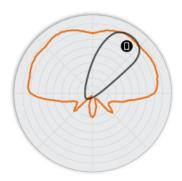


Figure 5. T350c/d 5GHz Elevation Antenna Patterns



Note: The outer trace represents the composite RF footprint of all possible BeamFlex+ antenna patterns, while the inner trace represents one BeamFlex+ antenna pattern within the composite outer trace.

Outdoor 802.11ax 2x2:2 Wi-Fi Access Point

WI-FI					
Wi-Fi Standards	IEEE 802.11a/b/g/n/ac/ax				
Supported Rates	 802.11ax: 4 to 1774 Mbps 802.11ac: 6.5 to 867 Mbps 802.11n: 6.5 to 300Mbps 802.11a/g: 6 to 54 Mbps 802.11b: 1 to 11 Mbps 				
Supported Channels	• 2.4GHz: 1-13 • 5GHz: 36-64, 100-144, 149-165				
МІМО	2x2 SU-MIMO 2x2 MU-MIMO				
Spatial Streams	2 streams SU/MU MIMO 5GHz 2 streams SU/MU MIMO 2.4GHz				
Radio Chains and Streams	2x2:2 (5GHz) 2x2:2 (2.4GHz)				
Channelization	• 20, 40, 80MHz				
Security	WPA-PSK, WPA-TKIP, WPA2-Personal, WPA2-Enterprise, WPA3-Personal, WPA3-Enterprise, AES, 802.11i, Dynamic PSK, OWE WIPS/WIDS				
Other Wi-Fi Features	WMM, Power Save, Tx Beamforming, LDPC, STBC, 802.11r/k/v Hotspot, Hotspot 2.0 Captive Portal WISPr				

RF					
	Т350с	T350d	T350se		
Antenna Type	Internal omnidir- ectional Internal omnidi ectional		Internal 120 deg sectorized + N- type female external connectors		
	BeamFlex+ adaptive antennas with polarization diversity				
Antenna Gain (max)	Up	TBD			
Peak Transmit Power (Tx port/chain	2.4GHz: 26 dBm		2.4GHz: TBD		
+ 3dB Combining gain)	5GH	5GHz: TBD			
	• ISM (2.4-2.484 • U-NII-1 (5.15-5				
Frequency Bands	• U-NII-2A (5.25-5.35GHz)				
	 U-NII-2C (5.47-5.725GHz) U-NII-3 (5.725-5.85GHz) 				

2.4GHZ RECEIVE SENSITIVITY							
НТ	HT20 HT40 VHT20 VHT40					Г40	
MCS0	MCS7	MCS0	MCS7	MCS0	MCS7	MCS0	MCS7
-94	-75	-91	-72	-94	-75	-91	-72
	HE	20			HE	40	
MCS0	MCS7	MCS9	MCS11	MCS0	MCS7	MCS9	MCS11
-94	-75	-71	-65	-91	-72	-68	-62

5GHZ RECEIVE SENSITIVITY											
VHT20			VHT40 VHT80				VHT40				
MCS0	MCS7	MCS8	MCS9	MCS0	MCS7	MCS8	MCS9	MCS9 MCS0 MCS7 MCS8 MCS			MCS9
-95	-76	-72	-70	-92	-73	-69	-67	-89	-70	-66	-64
	HE	20			HE	40		HE80			
MCS0	MCS7	MCS9	MCS11	MCS0	MCS7	MCS9	MCS11	MCS0	MCS7	MCS9	MCS11
-95	-76	-70	-65	-92	-73	-67	-62	-89	-70	-64	-59

2.4GHZ TX POWER TARGET				
Rate	Pout (dBm)			
MCS0 HT20	23			
MCS7 HT20	18			
MCS8 VHT20	17			
MCS9 VHT40	16.5			
MCS11 HE40	15			

5GHZ TX POWER TARGET				
Rate	Pout (dBm)			
MCS0 VHT20	22			
MCS7 VHT40, VHT80	20			
MCS9 VHT40, VHT80	19			
MCS11 HE20, HE40, HE80	15			

PERFORMANCE AND CAPACITY				
Peak PHY Rates	• 2.4GHz: 574 Mbps 5GHz: 1200 Mbps			
Client Capacity	Up to 512 clients per AP			
SSID	Up to 31 per AP			

RUCKUS RADIO MANAGEMENT	
Antenna Optimization	BeamFlex+ Polarization Diversity with Maximal Ratio Combining (PD-MRC)
Wi-Fi Channel Management	ChannelFly Background Scan Based
Client Density Management	Adaptive Band Balancing Client Load Balancing Airtime Fairness Airtime-based WLAN Prioritization
SmartCast Quality of Service	QoS-based scheduling Directed Multicast L2/L3/L4 ACLs
Mobility	SmartRoam
Diagnostic Tools	Spectrum Analysis SpeedFlex

Outdoor 802.11ax 2x2:2 Wi-Fi Access Point

NETWORKING	
Controller Platform Support	SmartZoneZoneDirectorUnleashedCloudStandalone
Mesh	SmartMesh [™] wireless meshing technology. Self-healing Mesh
IP	• IPv4, IPv6
VLAN	802.1Q (1 per BSSID or dynamic per use based on RADIUS) VLAN Pooling Port-based
802.1x	Authenticator & Supplicant
Tunnel	L2TP, GRE, soft-GRE
Policy Management Tools	Application Recognition and Control Access Control Lists Device Fingerprinting Rate Limiting
IoT	T350d: Integrated BLE and Zigbee (1 radio, switchable)

PHYSICAL INTERFACES						
	Т350с	T350d	T350se			
Ethernet	1 x 1GbE po	1 x 1GbE port, RJ-45 PoE In - 802.3at Class 4				
USB	_	1 USB 2.0 port, Type A				
DC Power	_	12V DC Terminal Block (7V - 20V)				

PHYSICAL CHARACTERISTICS					
	Т350с	T350d	T350se		
Physical Size	• 162.3 mm (W) x 194.9 mm (L) x 80.9 mm (H) • 6.38 in (W) x 7.67 in (L) x 3.19 in (H)	• 162.3 mm (W) x 213.7 mm (L) x 80.9 mm (H) • 6.38 in (W) x 8.41 in (L) x 3.19 in (H)	• 209.1 mm (W) x 261.7 mm (L) x 102.5 mm (H) • 8.23 in (W) x 10.30 in (L) x 4.04 in (H)		
Weight (w/ included bracket)	1.01kg (2.23lbs) 1.07kg (2.36lbs)		TBD		
Ingress Protection	IP-67				
Mounting	Pole MountWall MountFlat SurfaceBracket include	ed in the box			
Operating Temperature	-20°C -(4°F) to 65°C (149°F) -40°C -(-40°F) to 65°C (149°F)				
Operating Humidity	Up to 95%, non-condensing				
Wind Survivability	Up to 266km/h (165 mph)				
Altitude	Up to 3,048m (10,000 ft), functional operation				

POWER ²				
		Т350с	T350d	T350se
Power Mode	System Configuration	Max Power Consumption (includes USB power)		
802.3at (PoE) - Class 4	Full Functionality	13.24W	17.57W	TBD
802.3af (PoE) - Class 3	USB Disabled IoT Disabled	11.42W	12.94W	TBD
Idle (PoE)		7.68W	7.78W	TBD
DC - max power	Full Functionality	_	16.32W	TBD
DC - idle		_	6.78W	TBD

CERTIFICATIONS AND COMPLIANCE		
Wi-Fi Alliance ³	 Wi-Fi CERTIFIED™ a, b, g, n, ac Wi-Fi CERTIFIED™ 6 WPA3™ - Enterprise, Personal Wi-Fi Enhanced Open™ Wi-Fi Agile Multiband™ Wi-Fi Optimized Connectivity™ Wi-Fi Vantage™ WMM™ Passpoint® 	
Standards Compliance ⁴	EN 60950-1 Safety EN 60601-1-2 Medical EN 61000-4-2/3/5 Immunity EN 50121-1 Railway EMC EN 50121-4 Railway Immunity IEC 61373 Railway Shock & Vibration UL 2043 Plenum EN 62311 Human Safety/RF Exposure WEEE & ROHS ISTA 2A Transportation	

SOFTWARE AND SERVICES	
Location Based Services	• SPoT
Network Analytics	SmartCell Insight (SCI) RUCKUS Analytics
Security and Policy	Cloudpath

MODEL FEATURE DIFFERENCES					
Model	Antenna	Low Temp	USB	DC Power	
T350c	Internal omni	-20°C	N	N	
T350d	Internal omni	-40°C	Υ	Υ	
T350se	Internal sector (120°) + External antenna capable	-40°C	Υ	Y	

 $^{^{2}\ \}mathrm{Max}$ power varies by country setting, band, and MCS rate.

 $^{^{\}rm 3}$ For complete list of WFA certifications, please see Wi-Fi Alliance website.

 $^{^{\}rm 4}$ For current certification status, please see price list.

Outdoor 802.11ax 2x2:2 Wi-Fi Access Point

ORDERING INFORMATION				
T350 OUTDOOR APs				
901-T350-XX20	T350c, omni, outdoor access point, 802.11ax 2x2:2 internal BeamFlex+, dual band concurrent. One Ethernet port, PoE input20°C to 65°C Operating Temperature. Includes mounting bracket and one year warranty. Does not include PoE injector.			
901-T350-XX40	T350d, omni, outdoor access point, 802.11ax 2x2:2 internal BeamFlex+, dual band concurrent. One Ethernet port, PoE input, DC input and USB port40°C to 65°C Operating Temperature. Includes mounting bracket and one year warranty. Does not include PoE injector.			
901-T350-XX51	T350se, sector+external, outdoor access point, 802.11ax 2x2:2, internal 120 degree sector + external antenna capable, dual band concurrent access point. One Ethernet port, PoE input, DC input and USB port40°C to 65°C Operating Temperature. Includes adjustable mounting bracket and one year warranty. Does not include PoE injector. (Available Q4'21)			

See RUCKUS price list for country-specific ordering information. PLEASE NOTE: When ordering outdoor APs, you must specify the destination region by indicating -US, -WW, or -Z2 instead of XX. For access points, -Z2 applies to the following countries: Algeria, Egypt, Israel, Morocco, Tunisia, and Vietnam.

Warranty: Sold with a limited one year warranty. For details see: http://support.ruckuswireless.com/warranty

OPTIONAL ACCESSORIES	
902-0162-XXYY	PoE injector (24W) (Sold in quantities of 1, 10 or 100)
902-0125-0000	Secure articulating mounting bracket
902-0127-0000	Extended cap to accommodate up to 6 cm long USB dongle
902-1121-0000	Spare weatherizing cable gland with option of one hole or 2 hole connection
902-0183-000	Spare cable gland for weatherizing the RJ-45 ports on outdoor APs.

PLEASE NOTE: When ordering PoE injectors or power supplies, you must specify the destination region by indicating -US, -EU, -AU, -BR, -CN, -IN, -JP, -KR, -SA, -UK, or -UN instead of -XX.

CommScope pushes the boundaries of communications technology with game-changing ideas and ground-breaking discoveries that spark profound human achievement. We collaborate with our customers and partners to design, create and build the world's most advanced networks. It is our passion and commitment to identify the next opportunity and realize a better tomorrow. Discover more at commscope.com

COMMSCOPE®

commscope.com

Visit our website or contact your local CommScope representative for more information.

© 2021 CommScope, Inc. All rights reserved.

Unless otherwise noted, all trademarks identified by $^{\circ}$ or $^{\infty}$ are registered trademarks, respectively, of CommScope, Inc. This document is for planning purposes only and is not intended to modify or supplement any specifications or warranties relating to CommScope products or services. CommScope is committed to the highest standards of business integrity and environmental sustainability with a number of CommScope's facilities across the globe certified in accordance with international standards, including ISO 9001, TL 9000, and ISO 14001.

Further information regarding CommScope's commitment can be found at www.commscope.com/About-Us/Corporate-Responsibility-and-Sustainability.