OMNI-704



ANTENNAS | OMNI-704 SERIES

OMNI-DIRECTIONAL WI-FI ANTENNA

5000 - 6000 MHz; 4 dBi





5000 - 6000 MHz

M2M Machine to





Increase

x Mb/s



Omni-

Directional

Chemical



5.0 - 6.0 GHz

IP 69K





Thinas

IK 10















Suitable for 5 GHz Wi-Fi deployment

-40°C to +80°C. Fire Resistant

- Compliant with IEEE 802.11a and 802.11ac wireless standard
- Ideal for IoT and M2M applications
- Rugged and low-profile design
- High pressure water and dust ingress protected enclosure (IP69K)

Product Overview

The OMNI-704 antenna forms part of our new "Rhyno" antenna range. The OMNI-704 operates from 5.0 – 6.0 GHz, covering the upper half of the 5 GHz Wi-Fi band, and has a maximum gain of 4 dBi. The antenna has a constant gain throughout the entire band of operation, as this offers improved performance with reliable connections. The antenna was designed with superior pattern control over the entire frequency range, making the OMNI-704 an exceptional omni-directional antenna for its size. The antenna housing is made of UV stable ASA, which offers protection in highly corrosive environments, including chemical and toxic environments such as industrial plants. The rugged enclosure design offers protection in adverse environmental conditions with an IP 69K and IK 10 rating. The antenna has an N-Type female connector at its base, which can be connected to a cable of the desired type and length.

Features

- Omni-directional antenna
- Medium gain Wi-Fi antenna from 5000 to 6000 MHz
- Easy installation, pole- or wall mountable
- Stylish and robust design
- High pressure water and dust proof enclosure (IP 69K)

Application Areas

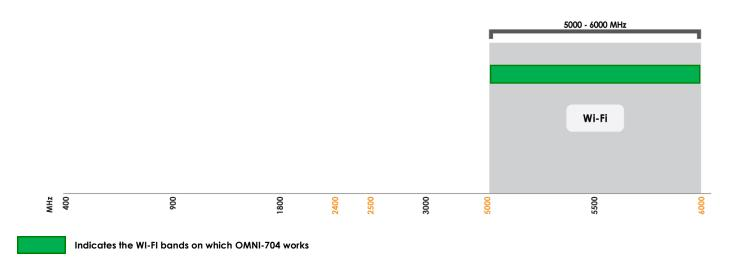
- Smart Utilities: Smart Power Metering, Gas & Water
- Smart Buildings: Climate control, access control, security,
- Smart Environmental & Water Systems
- Warehouses & Logistics systems
- Industrial factory automation and M2M systems
- Farming & Agricultural M2M IoT





Frequency Bands

The OMNI-704 is an omni-directional antenna that works from 5000 - 6000 MHz



Antenna Overview

	Wi Fi DUALBAND
Ports	1
SISO / MIMO	SISO
Frequency Bands	5000 - 6000 MHz
Polarisation	Linear (Vertical)
Peak Gain	4 dBi
Coax Cable Type	N/A
Coax Cable Length	N/A
Connector Type	N-Type (F)



Electrical Specifications

5000 - 6000 MHz Frequency bands:

4 dBi Gain (max):

VSWR: <2:1

Feed power handling: 10 W

50 Ohm (nominal) Input impedance:

Polarisation: Linear Vertical

DC short: Yes

Product Box Contents

Antenna: A-OMNI-0704

Mounting bracket: Included L-Bracket and adhesive

Ordering Information

Commercial name: OMNI-0704

Order product code: A-OMNI-0704

EAN number: 6009710921975 **Mechanical Specifications**

Product dimensions 155 mm x Ø70 mm

Packaged dimensions: 240 mm x 100 mm x 85 mm

TBC Weiaht:

Packaged weight: TBC

UV Stable ASA Radome material:

Radome colour: Grev

Pantone 429C

Mounting Type: Wall and Pole mount

Environmental Specifications, Certification & Approvals

Wind Survival: <190 km/h

Temperature Range (Operating): -40°C to +80°C

Environmental Conditions: Outdoor/Indoor

Water ingress protection ratio/standard: IP 69K

Salt Spray: MIL-STD 810G/ASTM B117

Operating Relative Humidity: Up to 98%

Storage Humidity: 5% to 95% - non-condensing

Storage Temperature: -40°C to +80°C

Enclosure Flammability Rating: UL 94-HB

Impact resistance: IK 10

Product Safety & Complies with CE and RoHS standards **Environmental:**



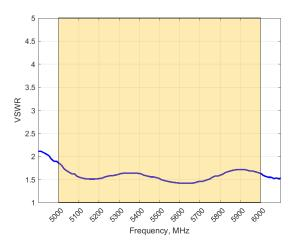






Antenna Performance Plots

VSWR

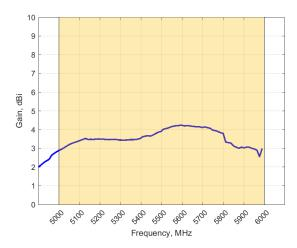


Voltage Standing Wave Ratio (VSWR)*

VSWR is a measure of how efficiently radio-frequency power is transmitted from a power source, through a transmission line, into a load. In an ideal system, 100% of the energy is transmitted which corresponds to a VSWR of 1:1.

The OMNI-704 delivers superior performance across all bands with a VSWR of 2:1 or better across the bands.

GAIN (EXCLUDING CABLE LOSS)



Gain+ in dBi

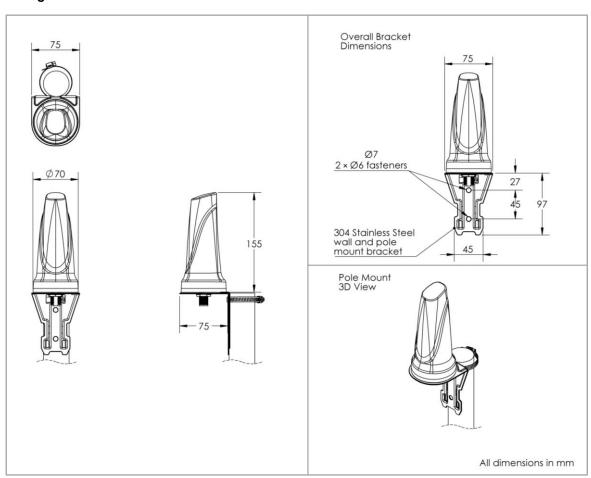
4 dBi is the peak gain across all bands from 5000 - 6000 MHz

Gain @ 5000 - 6000 MHz:

4 dBi

⁺Antenna gain measured with polarisation aligned standard antenna


Technical Drawings



^{*} VSWR measured with no cable

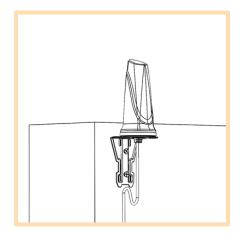


Radiation Patterns



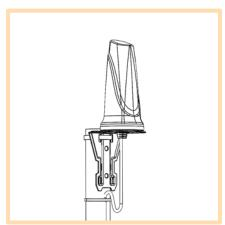


Mounting Options



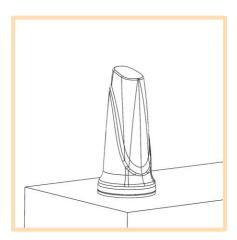
Wall/Cabinet Mount

Wall/Cabinet mounted using included L-Bracket



Pole Mount

Pole mounted using included L-Bracket and cable clamp



Surface Mount

Surface mounted using included adhesive disc



Optional Accessories

See accessories technical specifications on www.poynting.tech

Contact Poynting

Poynting Antennas (Pty) Ltd - Head Office

Unit 4, N1 Industrial Park Landmarks Avenue Samrand, 0157 South Africa

Phone: +27 (0) 12 657 0050 **E-mail:** sales@poynting.co.za

Poynting Europe

Regus Business Center Neue Messe Riem Kronstadter Straße 4 81677 München Germany

Phone: +49 89 208026538

E-mail: sales-europe@poynting.tech

Poynting USA

1804 Owen Court, Suite 104 Mansfield TX 76063 USA

Phone: +1 817 533-8130

E-mail: sales-us@poynting.tech