

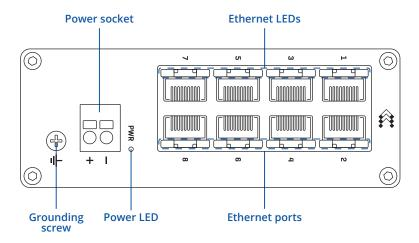
TSW030



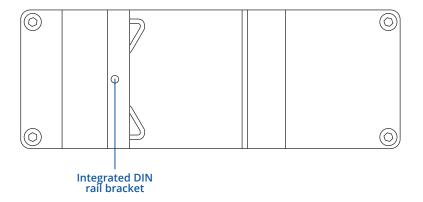


HARDWARE

FRONT VIEW



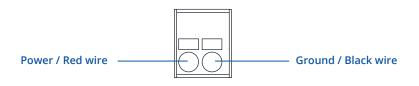
BACK VIEW



RJ45 LED MEANING



POWER SOCKET PINOUT





FEATURES

		FΤ

Ethernet	8 x ETH ports, 10/100 Mbps, supports auto MDI/MDIX crossover
IFFF 802 3 series standards	802 3i 802 3u 802 3ah 802 3x 802 3az

PERFORMANCE SPECIFICATIONS

Bandwidth (Non-blocking)	20 Gbps
Packer buffer	128 KB
MAC address table size	2K entries
Jumbo frame support	9216 bytes

POWER

Connector	2-pin industrial DC power socket
Input voltage range	7 – 57 VDC, overvoltage protection: 60Vmax, reverse polarity protection: 80Vmax, surge protection: min 64.4V/max 71.2V breakdown voltage, 93.6V maximum reverse voltage @4.3A maximum reverse surge current, 1- Vin, 2-PGND
Power consumption	Idle: 0.5 W / Max: 1.5 W

PHYSICAL INTERFACES

Ethernet	8 x RJ45 ports, 10/100 Mbps	
Status LEDs	1 x Power LED, 16 x ETH status LEDs	
Power	1 x 2-pin industrial DC power socket	
Other	1 v Grounding screw	

PHYSICAL SPECIFICATION

Casing material	Anodized aluminum housing and panels	
Dimensions (W x H x D)	113.1 x 41.2 x 74.6 mm	
Weight	256 g	
Mounting options	DIN rail or wall mounting (additional kit needed), flat surface placement	

OPERATING ENVIRONMENT

Operating temperature	-40 °C to 75 °C
Operating humidity	10% to 90% non-condensing
Ingress Protection Rating	IP30

REGULATORY & TYPE APPROVALS

Regulatory CE, UKCA, EAC, UCRF, RCM, FCC, IC, CB

EMC EMISSIONS & IMMUNITY

EMI IMMUNITY	EN 55032:2015+A11:2020; EN 55035:2017+A11:2020; EN IEC 61000-3-2:2019+A1:2021; EN 61000-3-3:2013+A1:2019+A2:2021;	
ESD	EN 61000-4-2:2009	
Radiated Immunity	EN IEC 61000-4-3:2020	
EFT	EN 61000-4-4:2012	
Surge Immunity (AC Mains Power Port)	EN 61000-4-5:2014 + A1:2017	
CS	EN 61000-4-6:2014	
DIP	EN IEC 61000-4-11:2020	

SAFETY

Standards IEC 62368-1:2018



STANDARD PACKAGE*

- TSW030
- QSG (Quick Start Guide)
- Packaging box



^{*} Standard package contents may differ based on standard order codes.

CLASSIFICATION CODES

HS Code: 851762 HTS: 8517.62.00

For more information on all available packaging options – please contact us directly.

AVAILABLE VERSIONS

HARDWARE VERSION SUPPORTED FREQUENCIES STANDARD ORDER CODE / PACKAGE CONTAINS

TSW030 ****** N/A TSW030000010 / Standard package



TSW030 SPATIAL MEASUREMENTS

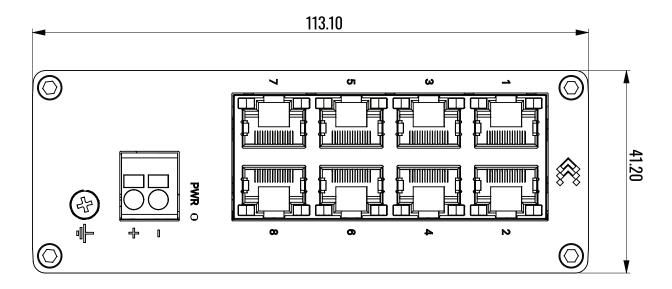
MAIN MEASUREMENTS

W x H x D dimensions for TSW030:

Device housing*: 113.1 x 41.2 x 74.6 mm Box: 118.5 x 45.7 x 79.5 mm

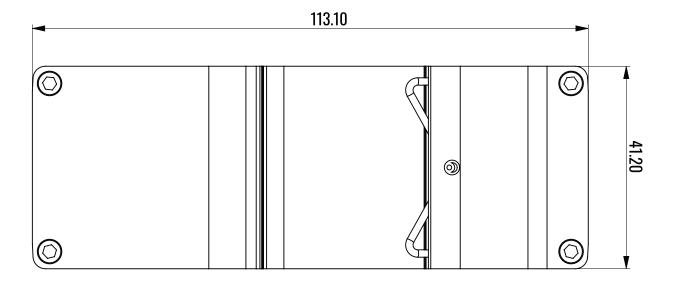
FRONT VIEW

The figure below depicts the measurements of TSW030 and its components as seen from front view:



REAR VIEW

The figure below depicts the measurements of TSW030 and its components as seen from the rear view: $\frac{1}{2}$

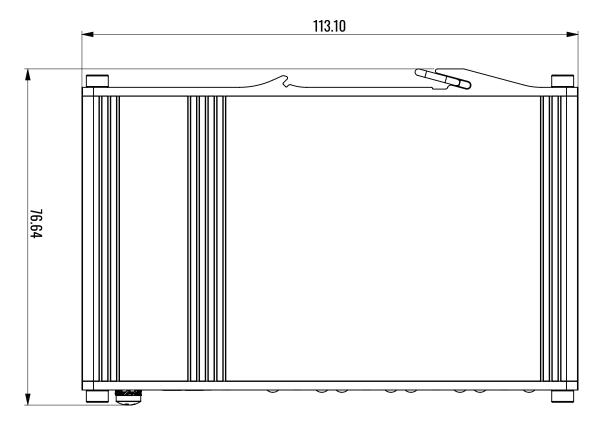


^{*}Housing measurements are presented without screws; for measurements of other device elements look to the sections below.



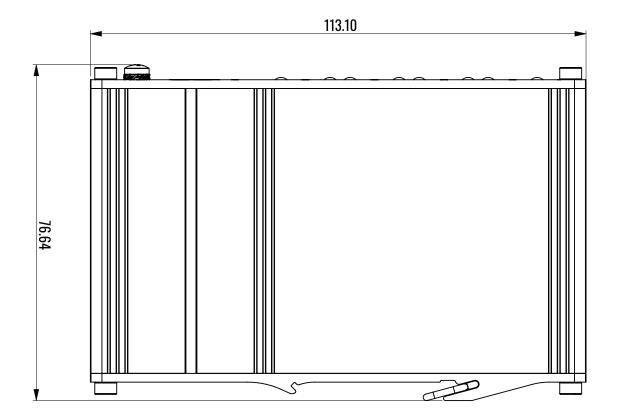
LEFT VIEW

The figure below depicts the measurements of TSW030 and its components as seen from the left panel side: $\frac{1}{2} \left(\frac{1}{2} \right) = \frac{1}{2} \left(\frac{1}{2} \right) \left($



RIGHT VIEW

The figure below depicts the measurements of TSW030 and its components as seen from the right panel side: $\frac{1}{2} \left(\frac{1}{2} \right) = \frac{1}{2} \left(\frac{1}{2} \right) \left$





MOUNTING SPACE REQUIREMENTS

The figure below depicts an approximation of the device's dimensions when cables are attached:

