

ANTENNAS | MIMO-4-15 SERIES

5-IN-1 TRANSPORTATION & AUTOMOTIVE ANTENNA

617 - 7200 MHz; 2x2 LTE/5G (MIMO), 6 dBi; 2x2 Wi-Fi (MIMO), 6.5 dBi; GPS/GLONASS, 21 dBi





1427 – 1517 MHz

5000 - 6000 MHz

24-25 GHz

5.0 - 7.2 GHz

1710 - 2700 MHz Wi-Fi: 6 5 dBi

3400 - 4200 MHz GPS: 21 dBi



LTE: 6 dBi

CBRS Band



Increase

X Mb/s

2x2 MIMO



Omni-

-40°C to +80°C



5G Coverage

IP69K



4G LTE

GPS Included









APPLICATION

AREA









- 5-in-1 High performance multi frequency automotive antenna
- Ultra-wideband coverage from 617 to 6000 MHz for cellular
- 2x2 MIMO LTE/5G, 2x2 MIMO Wi-Fi & GPS/GLONASS
- Robust and weather resistant antenna with an IP69K rating
- Ideal for transportation and marine implementation
- Multi mounting options for ease of installation

Product Overview

The MIMO-4-15 is a 5-in-1 high performance, multi frequency antenna within a single housing. The antenna provides two cellular, two Wi-Fi and a GPS/GLONASS antenna. The two cellular MIMO antennas offer wideband coverage from 617 to 6000 MHz, covering contemporary LTE/4G and 5G bands for future proof implementation. The ultra-wideband performance of the cellular antennas allows it to be used across different operators and technologies and is ready for future cellular technologies up to 6 GHz for 5G applications, as well as Wi-Fi applications from 5 to 6 GHz.

The antenna also provides two dual-band Wi-Fi antennas, providing concurrent 2.4 GHz and 5 to 7.2 GHz on each antenna for 2x2 MIMO capability. The MIMO-4-15 exceeds the performance of most competitors due to the attention to the design of this high-performance antenna. The radiation patterns of all radiating elements, provide an excellent balance between omni-directionality, pattern diversity and good radiation abilities at the desired elevation. This is an important criterion for the transportation and marine market, which the antenna was specifically designed for. Main applications are for commercial/industrial vehicles, marine, M2M and other IoT systems using a wide range of radio technologies, while remaining futureproof over the wide frequency band.

1

Features

- Ultra-wideband operation from 617 to 6000 MHz for cellular
- Features 2 x cellular, 2 x Wi-Fi and 1 x GPS/GLONASS antenna
- Ultra-rugged mechanical design to allow for IP69K rating
- Ground plane independent; antenna design with internal
- Multiple mounting options available for ease of installation

Application Areas

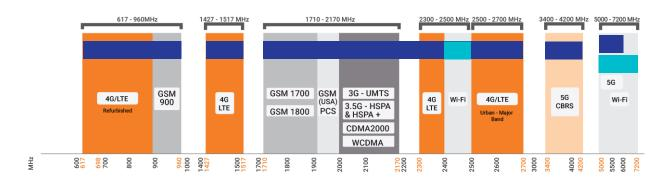
- Transport broadband and Wi-Fi distribution, automation and telemetry for busses, utility, trucking, and public safety vehicles
- Industrial factory automation, robotic machinery and other M2M systems telemetry
- Farming & Agricultural automation such as M2M & IoT
- Broadband cellular to Wi-Fi distribution for Marine/Boats
- Mining vehicles & machinery communications, telemetry, and automation (M2M & IoT)





Frequency Bands

The MIMO-4-15 is an omni-directional antenna that works from 617 – 960 MHz | 1427 – 1517 MHz | 1710 – 2700 MHz | 3400 – 4200 MHz | 5000 – 6000 MHz | and the following Wi-Fi frequency bands | 2400 – 2500 MHz | and | 5000 – 7200 MHz |





Indicates the 5G/LTE bands on which MIMO-4-15 works



Indicates the WI-FI bands on which MIMO-4-15 works

Antenna Derivatives

Product Order Code (SKU)	A-MIMO-0004-V1-15-B	A-MIMO-0004-V1-15-W
Radome Colour	Black	White
Radome Material	PC+ABS (Halogen Free)	UV Stable ASA
Ports	5	5
SISO/MIMO	2X2 MIMO LTE & 2X2 Wi-Fi	2X2 MIMO LTE & 2X2 Wi-Fi
Coax Cable Type	RTK-031 – LTE, Wi-Fi & GPS	RTK-031 - LTE, Wi-Fi & GPS
Coax Cable Length	2m – LTE, Wi-Fi & GPS	2m – LTE, Wi-Fi & GPS
Connector Type	SMA (M) – LTE, Wi-Fi & GPS	SMA (M) – LTE, Wi-Fi & GPS
EAN	6009710925386	6009710926291
EU Homologation Number	E1*10R06/02*9871*00	E1*10R06/02*9871*00

*The coax cable & connector are factory mounted to the antenna

Gain (Max):



Electrical Specification - Cellular

617 - 960 MHz Frequency bands: 1427 -1517 MHz

1710 -2700 MHz 3400 - 4200 MHz

5000 - 6000 MHz

-0.5 dBi @ 617 - 960 MHz

3.5 dBi @ 1427 - 1517 MHz 5.5 dBi @ 1710 - 2700 MHz

5.5 dBi @ 3400 - 4200 MHz

6 dBi @ 5000 - 6000 MHz

VSWR: <2.1

Feed power handling: 10 W

Input impedance: 50 Ohm (nominal)

Polarisation: Linear Vertical

0.56 dB/m @ 900 MHz Coax cable loss: 0.785 dB/m @ 1800 MHz

1.2 dB/m @ 3000 MHz

DC short: Yes

Electrical Specifications - GPS/Glonass

Frequency Range (GPS): 1575.42MHz/1600MHz

21+/-2dBi Gain (Max):

≤1.5:1 VSWR-

2.7-3.3 V DC Voltage:

5-15mA DC Current:

≤1.5 dB **Noise Figure:**

50 Ω **Nominal Impedance:**

RHCP Polarisation:

12dB Min f0+50MHz, **Filter Out Band Attenuation:** 16dBi Min f0-50MHz

2.7 - 3.3V

50 W Max. Power:

0.71 dB/m @ 1500 MHz Coax Cable Loss:

Electrical Specifications - Wi-Fi

2400 - 2500 MHz Frequency: 5000 - 7200 MHz

5 dBi @ 2400 - 2500 MHz Gain (Max): 6.5 dBi @ 5000 - 7200 MHz

< 2.5:1 VSWR-

Feed Power Handling: 10 W

50 Ohm (nominal) **Nominal Input Impedance:**

Coax Cable Loss: 0.91 dB/m @ 2400 MHz1.65 dB/m @

5800 MHz

Path to Ground: Yes **Product Box Contents**

Antenna: A-MIMO-0004-V1-15

Ø25 Threaded Spigots (Up to 70mm Mounting bracket:

clamping thickness), *Pole/Wall Mounting Bracket & Adhesive

Surface Mounting

Adapters: 2 x RP-SMA(m) To SMA (f)

Mechanical Specifications

Product dimensions Ø160 mm x 65 mm

Packaged dimensions: 230 mm x 220 mm x 150 mm

Weight: TBC

Packaged weight: TBC

Mounting Type: *Pole, Wall, Surface, Marine and

Optional Magnetic mount

Environmental Specifications, Certification & Approvals

Wind Survival: ≤220 km/h

Temperature Range (Operating): -40°C to +80°C

Environmental Conditions: Outdoor/Indoor

Water ingress protection ratio/standard: IP69K

MIL-STD 810G/ASTM B117 Salt Spray:

Operating Relative Humidity: Up to 98%

Storage Humidity: 5% to 95% - non-condensing

Storage Temperature: -40°C to +80°C

Enclosure Flammability Rating: UL 94-HB

Impact resistance: **IK 10

Product Safety & Complies with CE and RoHS standards

Environmental:

*Pole/wall mount for non-mobility applications

**IK 08 for pole/wall mount options



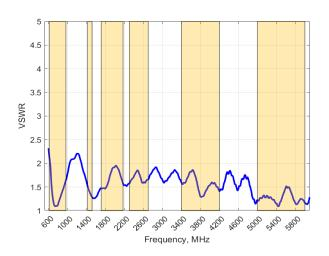


Voltage:



Antenna Performance Plots

VSWR: Cellular Antenna



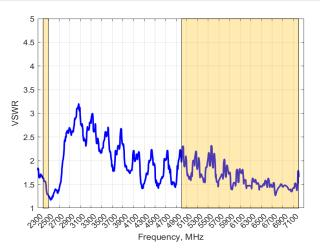
Voltage Standing Wave Ratio (VSWR)*

VSWR is a measure of how efficiently radio-frequency power is transmitted from a power source, through a transmission line, into a load. In an ideal system, 100% of the energy is transmitted which corresponds to a VSWR of 1:1.

The MIMO-4-15 delivers superior performance across all bands with a VSWR of <2:1.

*VSWR measured with 2m low loss cable.

VSWR: Wi-Fi Antenna



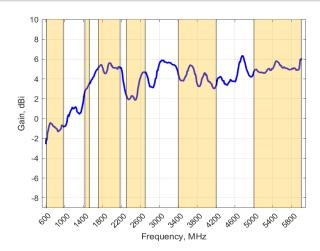
Voltage Standing Wave Ratio (VSWR)*

VSWR is a measure of how efficiently radio-frequency power is transmitted from a power source, through a transmission line, into a load. In an ideal system, 100% of the energy is transmitted which corresponds to a VSWR of 1:1.

The MIMO-4-15 delivers superior performance across all bands with a VSWR of <2.5:1.

*VSWR measured with 2m low loss cable.

GAIN (EXCLUDING CABLE LOSS): Cellular Antenna



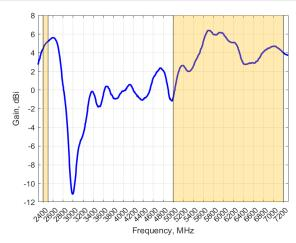
Gain⁺ in dBi

6 dBi is the peak gain across all bands from 617 - 6000MHz

Gain @ 617 - 960 MHz:	-0.5 dBi
Gain @ 1427 - 1517 MHz:	3.5 dBi
Gain @ 1710 - 2700 MHz:	5.5 dBi
Gain @ 3400 - 4200 MHz:	5.5 dBi
Gain @ 5000 - 6000 MHz:	6 dBi

[†]Antenna gain measured with polarisation aligned standard antenna on a 600mm ground plane.

GAIN (EXCLUDING CABLE LOSS): Wi-Fi Antenna



Gain⁺ in dBi

 $6.5\ dBi$ is the peak gain across all bands from 2400 - 2500 MHz and $5000-7200\ MHz$

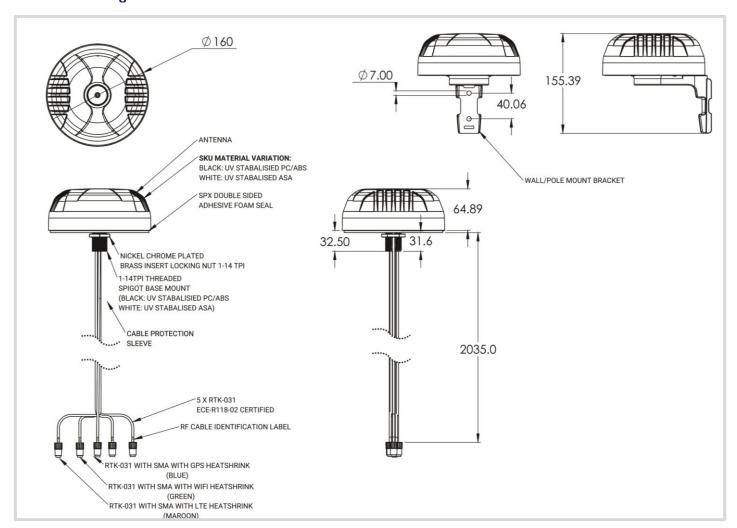
Gain @ 2400 – 2500 MHz: 5 dBi

Gain @ 5000 – 7200 MHz: 6.5 dBi

[†]Antenna gain measured with polarisation aligned standard antenna on a 600mm ground plane.

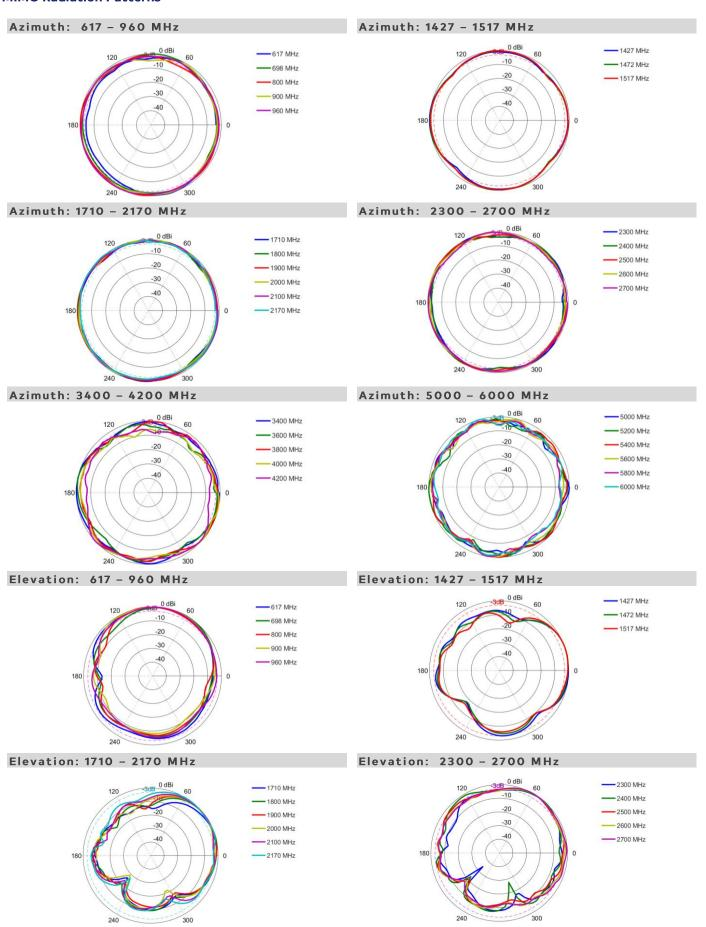


Technical Drawings



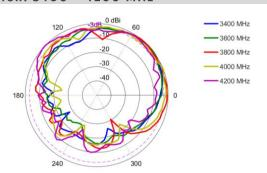


MIMO Radiation Patterns

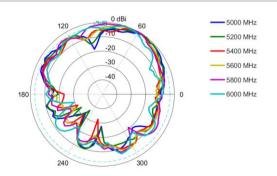




Elevation: 3400 - 4200 MHz

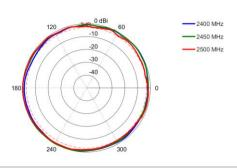


Elevation: 5000 - 6000 MHz

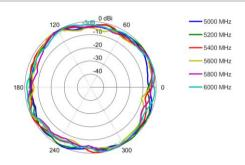


Radiation Patterns - Wi-Fi

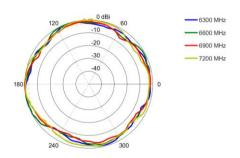
Azimuth: 2400 - 2500 MHz



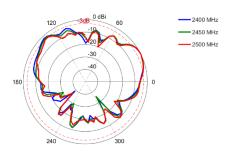
Azimuth: 5000 - 6000 MHz



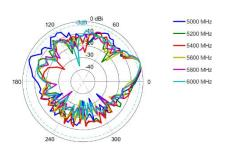
Azimuth: 6300 - 7200 MHz



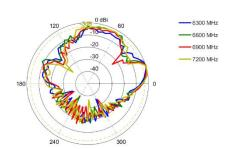
Elevation: 2400 - 2500 MHz



Elevation: 5000 - 6000 MHz

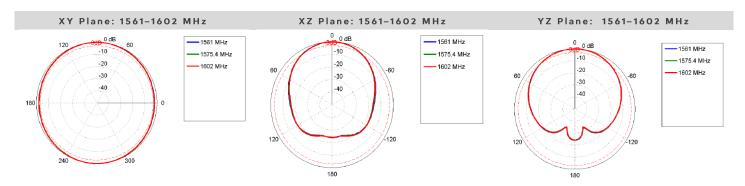


Elevation: 6300 - 7200 MHz





Radiation Patterns - GPS





Mounting Options

Many Mounting Possibilities - included as standard

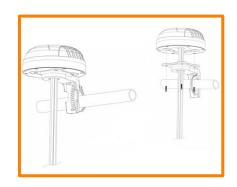
Poynting's MIMO-4 antenna range provides easy installation with the multiple mounting options. This includes as standard:

- Vertical Pole Mount (inner & outer mounting for smaller and larger poles)
- Horizontal Pole Mount (e.g., marine rails)
- Magnetic Mount (Optional)
- Wall Mount
- Surface Mount (Double Sided Tape)
- Marine Mount



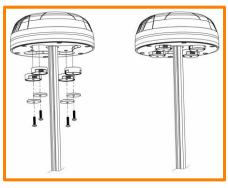
Vertical Pole Mount

Pole/Wall Mounting bracket (included)



Horizontal Pole Mount

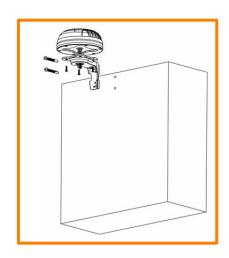
Pole/Wall Mounting bracket (included)



Magnetic Mount (Optional)

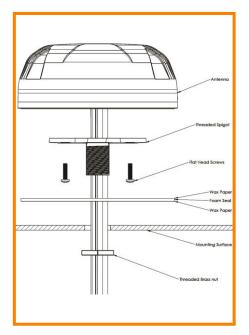
Magnetic Base Kit (not included)

For temporary and low mobility installations.



Wall Mount

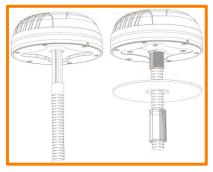
Pole/Wall Mounting bracket (included)



Surface Mount

Adhesive Surface Mounting (included) or can also be directly secured with longer M4 bolts (not included) to the female threaded inserts located in the antenna base.

Short and long spigots provided for clamping thicknesses of 22mm or less and 70mm or less respectively.

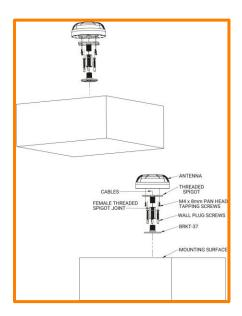


Marine Mount Preparation

Preparation for marine mount using removable female threaded spigot (included)

Connector recrimping will be required after passing cables through marine bracket.





Marine Mount

Mounts to standard marine bracket (BRKT-37: Flat Mount)



Additional Accessories



A-MBK-0003-V1 - NOT PROVIDED

Optional Magnetic Base Kit with four magnets for magnetic mount option

See accessories technical specifications on www.poynting.tech

CONTACT POYNTING

Poynting Antennas (Pty) Ltd - Head Office

Unit 4, N1 Industrial Park, Landmarks Avenue, Samrand, 0157, South Africa Phone: +27 (0) 12 657 0050

E-mail: info@poynting.tech

International Email: sales-global@poynting.tech

Poynting Europe

Regus Business Center Neue Messe Riem Kronstadter Straße 4 81677 München Germany

E-mail: sales-europe@poynting.tech

Phone: +49 89 7453 9002

Poynting USA

1804 Owen Court, Suite 104, Mansfield, TX 76063 USA

Phone: +1 817 533-8130 E-mail: sales-us@poynting.tech