LPDA-92



ANTENNAS | LPDA-92 SERIES

WIDEBAND LOG-PERIODIC DIPOLE ARRAY ANTENNA

698 - 3800 MHz, 11 dBi





698 - 960 MHz 1710 – 2700 MHz;

3400 -3800 MHz

GREADY



11 dBi



x Mb/s



Uni-Directional











loT

4G LTE







RE

 \triangleright

2.4 - 2.5 GHz 3.5 GHz CBRS

- Futureproof wideband LTE and Wi-Fi antenna covering 690 3800 MHz
- Compatible with 2G, 3G and 4G technologies
- 5G Ready; includes 3.2 GHz to 3.8 GHz CBRS Band
- Improves mobile network subscriber's user experience
 - Weather- and vandal resistant
 - Used in extreme weather environment

Product Overview

This high-gain, wideband, directional antenna covers all international cellular, mobile, and wireless data bands including GSM 900/ GSM1800/UMTS/LTE bands. It also covers the extended cellular and WiMAX bands such as European/USA "Digital Dividend bands" and 2.3- 2.7GHz licensed and unlicensed data bands. Its configuration is suitable for various wireless communications systems. This antenna is unique in its combination of ultra-wide-band operator with a consistent high-gain performance. It has been successfully used in extreme weather environments in Africa and Europe with close to zero failures. A firm favourite, in any area where operators are having signal challenges. It is ideal for any application using the GSM network (LTE/ HSPA/3G/EDGE/GPRS).

Features

- High gain directional antenna
- Easy alignment with main beam around 50° wide
- Broadband covering multiple operational frequencies
- Pole mountable
- Lightweight
- Water and dust resistant
- Tremendous improvement in reliability of wireless data
- Four-year track record in all climate conditions from snow to desert to tropical

Application Areas

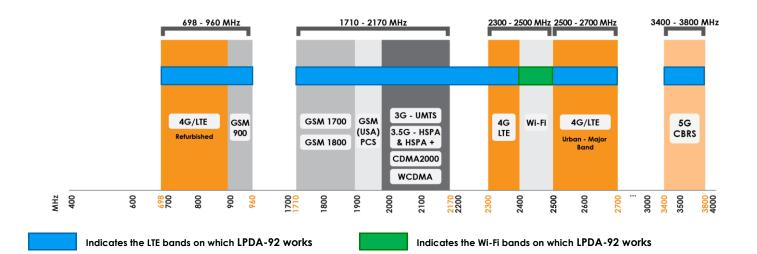
- Urban and rural areas
- Antenna of choice for rural areas due to high gain
- Poor data signal reception (indoor or outdoor)
- Slow data transmission connection
- Unstable connection
- Increase system transmission reliability
- LTE fringe areas (close to an LTE area, but out of reach)
- Network operator flexibility as the antennas are wideband, a new antenna is not needed per network operator – works on most networks





Frequency Bands

The LPDA-92 is a directional antenna that works from 698 – 960 MHz | 1710 – 2700 MHz | 3400 – 3800 MHz



Antenna Derivatives

Product Order Code (SKU)	A-LPDA-0092	A-LPDA-0092-04	A-LPDA-0092-LTE	A-LPDA-0092-30-LTE
Ports/Antennas Included	1	1	2	2
Coax Cable Type	HDF 195	HDF 195	HDF 195	HDF 195
Coax Cable Length	7m	0.3 m	7m	7m
Connector Type	SMA (M)	N-Type (F)	SMA (M)	SMA (M)
Included Mounting Bracket	N/A	N/A	A-BRKT-033	A-BRKT-030
Antenna Unit Weight	1.63 Kg	1.55 Kg	1.63 Kg	1.63 Kg
Bracket Weight	N/A	N/A	990 g	293 g
Antenna Dimensions	1112 x 200 x 47 mm			
Bracket Dimensions	N/A	N/A	414 x 166 x 120 mm	127 x 100 x 97 mm
Packaged Weight	2.02 Kg	1.94 Kg	5.01 Kg	4.46 Kg
Packaged Dimensions	1120 x 210 x 60 mm	1120 x 210 x 60 mm	Quantity Dependent	Quantity Dependent
EAN	6009693810556	0707273469120	6009710921166	6009710921180



Electrical Specifications

698 - 960 MHz Frequency bands: 1710 - 2700 MHz

3400 -3800 MHz 10.8 dBi @ 698-960 MHz

Gain (max): 11 dBi @ 1710-2700 MHz

2.3 dBi @ 3400-3800 MHz

<1.5:1 across 95% of the bands VSWR:

Feed power handling: 10 W

Input impedance: 50 Ohm (nominal)

Polarisation: directional Linear

0.385 dB/m @ 900 MHz Coax cable loss: 0.565 dB/m @ 1800 MHz

0.666 dB/m @ 2400 MHz 0.788 dB/m @3000 MHz

DC short:

Product Box Contents

Antenna: A-LPDA-0092

Mounting bracket: Econo brackets, U-bolts, and fasteners suitable for pole

mounting

Mechanical Specifications

Plastics material: Nylon 6

Plastics colour: Black

Frame material: Passivated ADC12

Frame colour: Aluminium grey

Mounting Type: Pole Mount

Environmental Specifications, Certification & Approvals

Wind Survival: ≤160 km/h

-40°C to +70°C Temperature Range (Operating):

Environmental Conditions: Outdoor/Indoor

Water ingress protection ratio/standard: IP 65

Salt Spray: MIL-STD 810F/ASTM B117

Operating Relative Humidity: Up to 98%

Storage Humidity: 5% to 95% - non-condensing

Storage Temperature: -40°C to +70°C

Enclosure Flammability Rating: UL 94-HB

Impact resistance: IK 08

Product Safety & Complies with CE and RoHS standards **Environmental:**



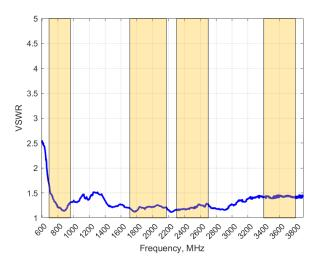






Antenna Performance Plots

VSWR

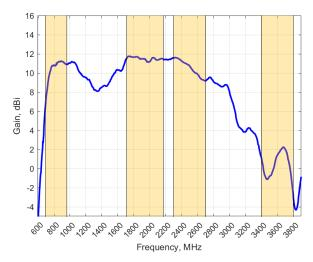


Voltage Standing Wave Ratio (VSWR)

VSWR is a measure of how efficiently radio-frequency power is transmitted from a power source, through a transmission line, into a load. In an ideal system, 100% of the energy is transmitted which corresponds to a VSWR of 1:1.

The LPDA-92 delivers superior performance across all bands with a VSWR of <1.5:1 across 95% of the bands.

GAIN (EXCLUDING CABLE LOSS)

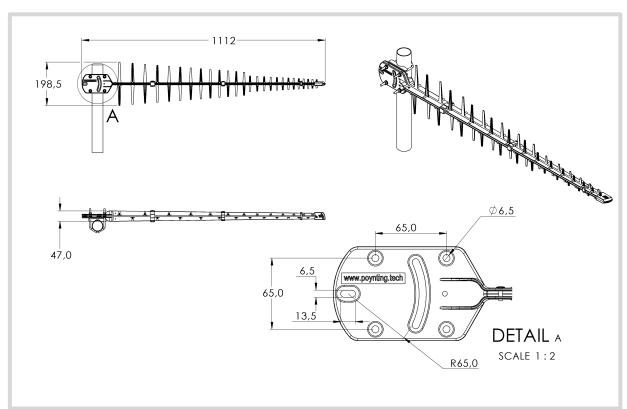


Gain in dBi

11 dBi is the peak gain across all bands from 698 – 3800 MHz

Gain @ 698 – 960 MHz: 10.8 dBi Gain @ 1710 – 2700 MHz: 11 dBi Gain @ 3400 –3800 MHz: 2.3 dBi

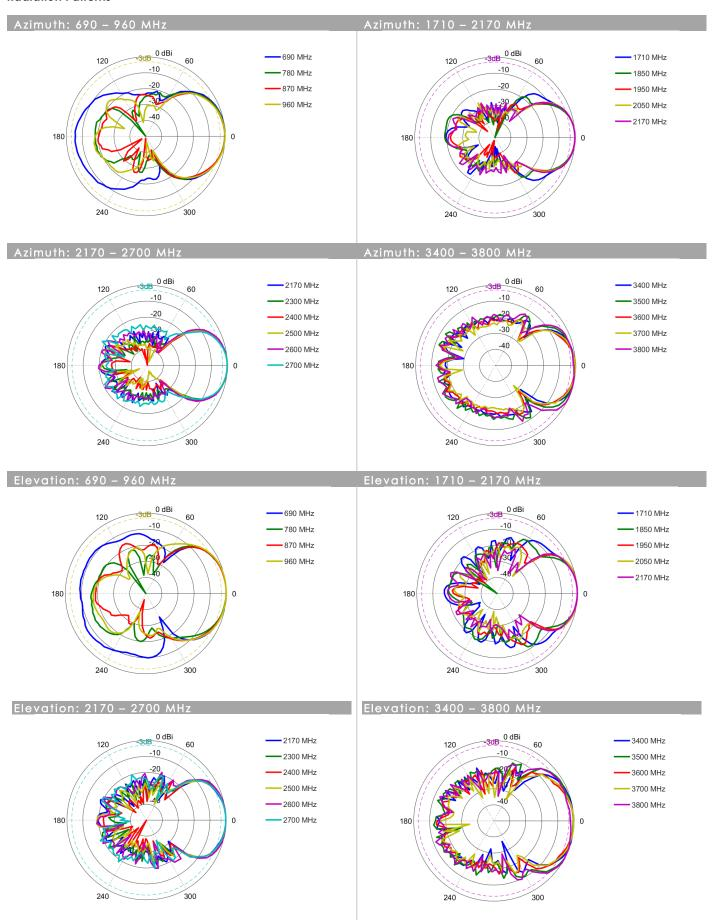
Technical Drawings



^{**}Antenna gain measured with polarisation aligned standard antenna



Radiation Patterns





Mounting Options



Pole Mount

Pole mounted vertically using U-bolts



A-LPDA-0092-30-LTE Mount

Pole mounted vertically and horizontally using U-bolts and a BRKT-030



A-LPDA-0092-LTE Mount

Pole mounted at \pm 45° using U-bolts and a BRKT-033



Additional Accessories

Extension Cables: Up to 10m HDF 195 Various connectors available Installation poles and brackets available

See accessories technical specifications on www.poynting.tech

Contact Poynting

Poynting Antennas (Pty) Ltd - Head Office Unit 4, N1 Industrial Park Landmarks Avenue, Samrand, 0157

South Africa

Phone: +27 (0) 12 657 0050 **E-mail:** sales@poynting.co.za

Poynting Europe

Regus Business Center Neue Messe Riem Kronstadter Straße 4 81677 München Germany

Phone: +49 89 208026538

E-mail: sales-europe@poynting.tech