


#### **ANTENNAS | OMNI-296 SERIES**

# OMNI-DIRECTIONAL, DUAL-BAND WI-FI ANTENNA

2400 - 2500 MHz, 3300 - 4200 MHz & 4900 - 7200 MHz; 10dBi







**CBRS Band** 



Machine to

Machine



IoT



Fire Resistant







APPLICATION

AREA

- Omni-directional antenna with medium gain
- Complaint with IEEE 802.11ac/ax/b/g/n wireless standard

Dual-band Wi-Fi antenna for 2.4 GHz and 5.0 to 7.2 GHz

- Covers the 3.5 GHz CBRS band for future 5G applications
- Vandal and water-resistant enclosure (IP 65)

#### **Product Overview**

The OMNI-296 antenna is a dual-band Wi-Fi omni-directional antenna, developed by Poynting Antennas. The antenna can connect to any Wi-Fi access point whether it is older Wi-Fi technology or new dual-band Wi-Fi technology. The antenna can therefore be used to resolve channel saturation and provide the ultimate in Wi-Fi performance and flexibility. This means that the antenna can also be used for point-to-point links where there is an abundance of RF noise and cluttered environments.

The antenna operates in two Wi-Fi frequency bands (2.4 GHz and 5 GHz), offering excellent utilization of the radio spectrum. The antenna has a maximum gain of 7dBi in the 2.4GHz band and 10dBi in the 5GHz band, which offers the best performance with reliable connections. The antenna also covers the 3.5 GHz CBRS band, which will be used for future 5G technologies with a peak gain of 8dBi. The housing is made of ABS which is a high-impact resistant plastic and is also resistant to acids and other chemicals that may occur in industrial plants. The antenna has an N-Type female connector at its base which can be connected to a cable of the desired type and length.

1

#### Features

- Dual-band Wi-Fi antenna for 2.4 GHz and 5 GHz
- Medium gain omni-directional antenna
- Covers 3.5 GHz CBRS band for future 5G applications
- Robust and weather resistant
- Lightweight design

#### **Application Areas**

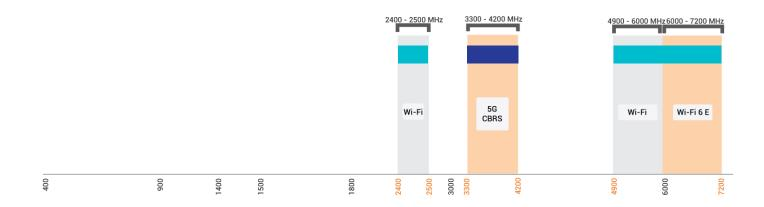
- Small business
- Building sites and open-cast mines
- Production facilities and factories
- M2M and IoT applications
- Areas with large amounts of machinery (cluttered environments)





## **Frequency Bands**

The OMNI-296 is an omni-directional antenna that works from 2400 - 2500 MHz 3300 - 4200 MHz and 4900 - 7200 MHz





Indicates the 5G/CBRS bands on which OMNI-296 works



Indicates the WI-FI bands on which OMNI-296 works

## **Antenna Overview**

DUALBAND
1
SISO
2400 - 2500 MHz
3300 - 4200 MHz
4900 – 7200 MHz
Linear Vertical
10 dBi
N/A
N/A
N-Type (F)

<sup>\*</sup>The connector is factory mounted to the antenna



**Electrical Specifications** 

Frequency Bands: 2400 – 2500 MHz

3300 - 4200 MHz 4900 - 7200 MHz

**Gain (Max):** 7 dBi @ 2400 - 2500 MHz

8 dBi @ 3300 – 4200 MHz

10 dBi @ 4900 - 7200 MHz

**VSWR:** < 2:1

Feed Power Handling: 10 W

Input Impedance: 50 Ohm (nominal)

Polarisation: Linear Vertical

DC Short:

**Product Box Contents** 

Antenna: A-OMNI-0296

Mounting Bracket:

Pole up to 50mm diameter
wall and Pole mount

stainless steel bracket

**Ordering Information** 

Commercial name: OMNI-296

Order product code: A-OMNI-0296-V2-01

**EAN number**: 6009710925744

**Mechanical Specifications** 

**Product Dimensions** 485 mm x Ø71 mm (excl.

bracket)

Packaged Dimensions: 510 mm x 95 mm x 95 mm

Weight: 0.75 kg

Packaged Weight: 0.91 kg

Radome Material: ABS (Halogen Free)

Radome Colour: Brilliant White

Pantone P 179-1C

Mounting Type: Pole and Wall

**Environmental Specifications, Certification & Approvals** 

Antenna Wind Survival: ≤190 km/h

Temperature Range (Operating): -40°C to +80°C

Environmental Conditions: Outdoor/Indoor

Ingress Protection: IP 65

Salt Spray: MIL-STD 810G/ASTM B117

Operating Relative Humidity: Up to 98%

**Storage Humidity:** 5% to 95% - non-condensing

Storage Temperature: -40°C to +80°C

**Enclosure Flammability Rating:** UL 94-HB

Impact Resistance: IK 08

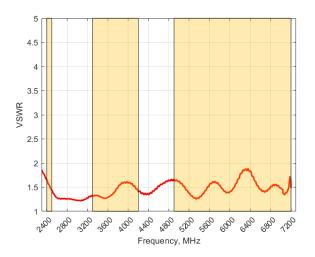
**Product Safety & Environmental:**Complies with CE and RoHS standards





#### **Antenna Performance Plots**

#### **VSWR**



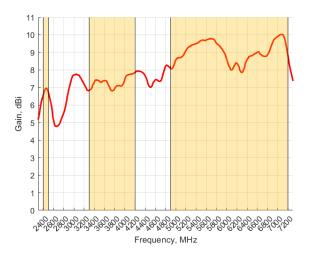
#### Voltage Standing Wave Ratio (VSWR)\*

VSWR is a measure of how efficiently radio-frequency power is transmitted from a power source, through a transmission line, into a load. In an ideal system, 100% of the energy is transmitted which corresponds to a VSWR of 1:1.

The OMNI-296 delivers superior performance across all bands with a VSWR of <2:1.

**\*VSWR** measured without a cable

# GAIN (EXCLUDING CABLE LOSS)



#### Gain<sup>+</sup> in dBi

10 dBi is the peak gain across all bands from 2400 - 7200 MHz

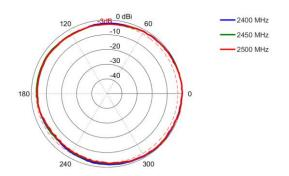
Gain @ 2400 – 2500 MHz: 7 dBi Gain @ 3300 – 4200 MHz: 8 dBi Gain @ 4900 – 7200 MHz: 10 dBi

\*Antenna gain measured with polarisation aligned standard antenna

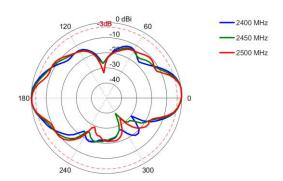


#### **Radiation Patterns**

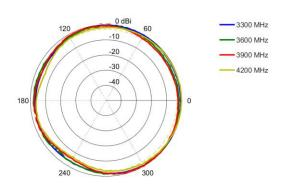
## Azimuth: 2400 - 2500 MHz



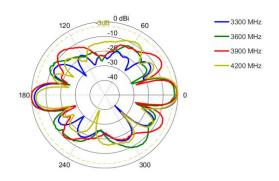
## Elevation: 2400 - 2500 MHz



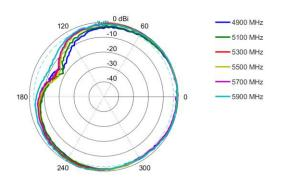
Azimuth: 3300 - 4200 MHz



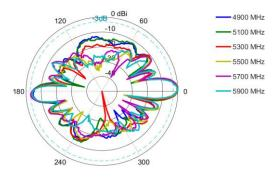
Elevation: 3300 - 4200 MHz



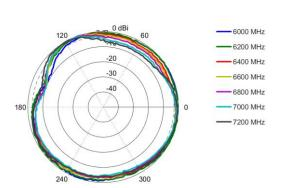
Azimuth: 4900 - 5900 MHz



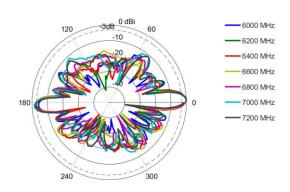
Elevation: 4900 - 5900 MHz



Azimuth: 6000 - 7200 MHz

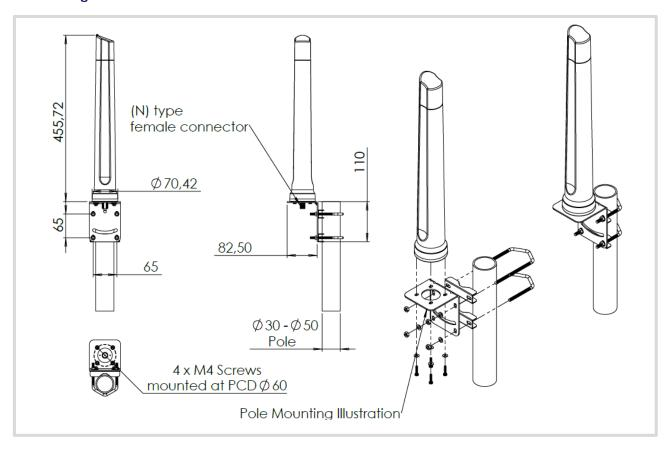


Elevation: 6000 - 7200 MHz



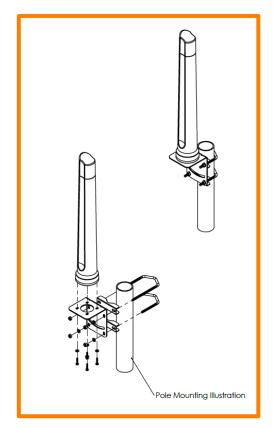


# **Technical Drawings**



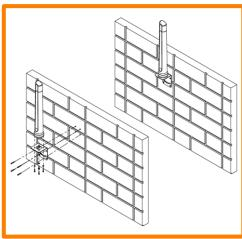


# **Mounting Options**



## **Pole Mount**

Pole/Wall Mounting bracket (included)



# **Wall Mount**

Pole/Wall Mounting bracket (included)



## **Additional Accessories**

Extension Cables: Up to 15m HDF 195 Various connectors available Installation poles and brackets available

See accessories technical specifications on www.poynting.tech

### **CONTACT POYNTING**

## Poynting Antennas (Pty) Ltd - Head Office

Unit 4, N1 Industrial Park, Landmarks Avenue, Samrand, 0157, South Africa Phone: +27 (0) 12 657 0050

E-mail: info@poynting.tech

International Email: sales-global@poynting.tech

## **Poynting Europe**

Regus Business Center Neue Messe Riem Kronstadter Straße 4 81677 München Germany

Phone: +49 89 7453 9002

E-mail: sales-europe@poynting.tech

## Poynting USA

1804 Owen Court, Suite 104, Mansfield, TX 76063 USA

Phone: +1 817 533-8130 E-mail: sales-us@poynting.tech