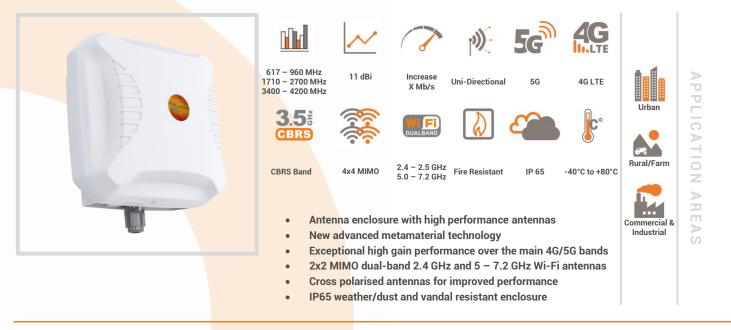
# ANTENNAS | EPNT-2 SERIES

# X-POLARISED, HIGH GAIN, UNI-DIRECTIONAL, 5G/4G &

# WI-FI CPE

<mark>617 – 4200 MHz; 4x4 4</mark>G/5G (MIMO), 11 dBi; 2x2 Wi-Fi (MIMO), 7 dBi;



# **Product Overview**

Poynting Antennas introduces its all-new antenna enclosure range, the ePoynt series. The ePoynt enclosures are designed to fit a variety of router modules, transforming the antenna enclosure into a Customer Premises Equipment (CPE) – just add your own 4G/5G router. The ePoynt enclosure can accommodate routers up to the size of 185 x 145 x 45 mm<sup>3</sup>. The ePoynt-2 (EPNT-2) antenna enclosure uses our world renowned Artificial Magnetic Conductor (AMC) technology from our XPOL-2-5G antenna. Providing a cross-polarised, high gain, uni-directional antenna that offers wideband coverage from 617 to 960 MHz and 1710 to 4200 MHz, making it ideal for 4G & 5G implementations.

The EPNT-2 contains four cross-polarised cellular antennas, with two uni-directional antennas offering a peak gain of 11 dBi and two omni-directional antennas with a peak gain of 5 dBi. Making it ideal for 4x4 MIMO or dual 2x2 MIMO routers. The EPNT-2 also includes two omni-directional dual-band Wi-Fi antennas that cover the 2.4 GHz and 5 to 6 GHz Wi-Fi bands for 2x2 MIMO. The combination of our uni-directional XPOL-2-5G antenna with a world class router delivers exceptional performance along with increased data throughput. The EPNT-2 enclosure was also designed to withstand adverse weather condition, making the antenna weatherproof and waterproof with an IP65 rating.

### Features

- Ultra-wideband coverage for 2G, 3G, 4G and 5G
- High gain directional antennas with a peak gain of 11 dBi
- 4x4 MIMO for improved performance
- Wall, pole and window mountable
- Weatherproof and waterproof enclosure (IP65)
- 1x Ethernet port

### **Application Areas**

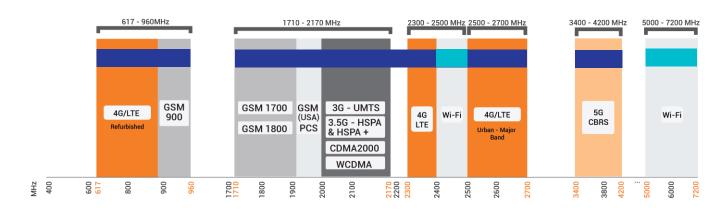
- Outdoor antenna for Fixed Wireless Access (FWA)
- Consumer 5G/4G internet connectivity
- Industrial and commercial 5G/4G deployment
- Urban and rural household reception enhancement
- Agricultural and farming 5G/4G data distribution





# **Frequency Bands**

The EPNT-2 is a CPE antenna that works from 617 – 960 MHz 1710 – 2700 MHz 3400 – 4200 MHz and the following Wi-Fi frequency bands 2400 – 2500 MHz and 5000 – 7200 MHz



Indicates the 4G/5G bands on which EPNT-2 works

Indicates the WI-FI bands on which EPNT-2 works

### Antenna Overview

Ports	Cell 1 & Cell 2* Main Cell 1 & Cell 2* Aux/Div	1 & 2
SISO / MIMO	4x4 MIMO	2x2 MIMO
Frequency Bands	617 - 4200 MHz	2400 - 2500 MHz 5000 - 7200 MHz
Peak Gain	11 dBi	7 dBi
Connector Type	SMA (F)	SMA (F)

\*The connectors are factory mounted to the antenna

Additional pigtails (not supplied) are required to connect the antenna to the router See accessories section at the end of this document for pigtail options offered

\* Cell 2 offers two Omni directional antennas for diversity and 4 x 4 MIMO functionality.



# **Electrical Specifications - Cellular**

Electrical Specifications -	
Frequency Bands:	617 – 960 MHz
	1710 – 2700 MHz 3400 – 4200 MHz
Gain (max):	9 dBi @ 617 – 960 MHz
	8.5 dBi @ 1710 – 2700 MHz
	11 dBi @ 3400 - 4200 MHz
VSWR:	≤3:1
Feed Power Handling:	10 W
Input Impedance:	50 Ohm (nominal)
Polarisation:	Cell 1: ±45°
	Cell 2: Vertical & Horizontal linear
Path to Ground:	Yes
Electrical Specifications -	Wi-Fi
Frequency:	2400 - 2500 MHz
requency.	5000 – 7200 MHz
Gain (Max):	3 dBi @ 2400 - 2500 MHz
	0
	7 dBi @ 5000 - 7200 MHz
VSWR:	0
VSWR: Feed Power Handling:	7 dBi @ 5000 - 7200 MHz
	7 dBi @ 5000 - 7200 MHz <3:1 10 W 50 Ohm (nominal)
Feed Power Handling:	7 dBi @ 5000 - 7200 MHz <3:1 10 W
Feed Power Handling: Nominal Input Impedance:	7 dBi @ 5000 - 7200 MHz <3:1 10 W 50 Ohm (nominal)
Feed Power Handling: Nominal Input Impedance: Polarisation:	7 dBi @ 5000 - 7200 MHz <3:1 10 W 50 Ohm (nominal) ±45° Linear
Feed Power Handling: Nominal Input Impedance: Polarisation: Path to Ground:	7 dBi @ 5000 - 7200 MHz <3:1 10 W 50 Ohm (nominal) ±45° Linear

# Ordering Information

0	
Commercial Name:	EPNT-2
Order Product Code:	A-EPNT-0002-V2-01
EAN Number:	6009710923382

# **Mechanical Specifications**

Product Dimensions:	260 mm x 264 mm x 168 mm
Maximum Router Dimensions:	185 mm x 145 mm x 45 mm
Packaged Dimensions:	410 mm x 280 mm x 177 mm
Weight:	1.43 kg
Packaged Weight:	2.17 kg
Radome Material:	UV Stable ASA
Radome Colour:	Brilliant White Pantone P 179-1C
Mounting Type:	Wall/ Pole and Window Mounted

# Environmental Specifications, Certification & Approvals

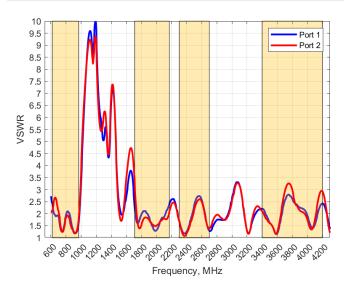
Wind Survival:	≤220 km/h
Temperature Range (Operating):	-40°C to +80°C
Environmental Conditions:	Outdoor/Indoor
Water Ingress Protection Ratio/St	andard: IP65
Salt Spray:	MIL-STD 810G/ASTM B117
Operating Relative Humidity:	Up to 98%
Storage Humidity:	5% to 95% - non-condensing
Storage Temperature:	-40°C to +80°C
Enclosure Flammability Rating:	UL 94-HB
Impact Resistance:	IK 08
Product Safety & Environmental:	Complies with CE and RoHS standards

\*Routers/Router boards have their own operating temperatures as provided in their individual data sheets. Routers/router boards mounted within an EPNT-2 which is exposed to solar radiation will operate at 10-12°C above ambient temperature. Please take this into consideration and select your device to be used with the EPNT-2 accordingly.



### Antenna Performance Plots - Cellular

### VSWR: Cellular Antenna



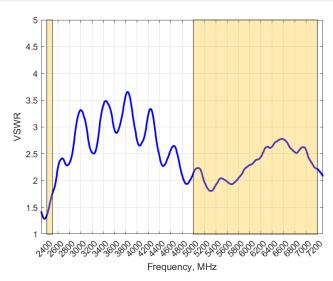
### Voltage Standing Wave Ratio (VSWR)\*

VSWR is a measure of how efficiently radio-frequency power is transmitted from a power source, through a transmission line, into a load. In an ideal system, 100% of the energy is transmitted which corresponds to a VSWR of 1:1.

The EPNT-2 delivers superior performance across all bands with a VSWR of  $\leq$  3:1.

#### \*VSWR measured without a cable

VSWR: Wi-Fi Antenna

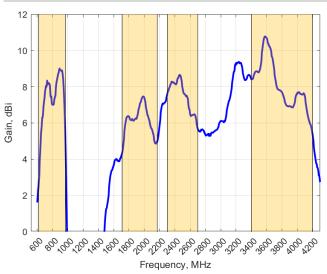


### Voltage Standing Wave Ratio (VSWR)\*

VSWR is a measure of how efficiently radio-frequency power is transmitted from a power source, through a transmission line, into a load. In an ideal system, 100% of the energy is transmitted which corresponds to a VSWR of 1:1.

The EPNT-2 delivers superior performance across all bands with a VSWR of <3:1.

GAIN (EXCLUDING CABLE LOSS): Cellular Antenna



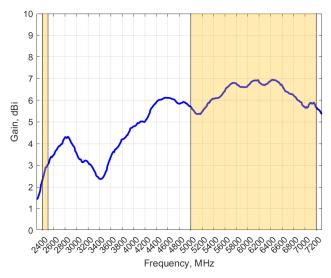
### Gain⁺ in dBi

11 dBi is the peak gain across all bands from 617 - 4200 MHz

Gain @ 617 – 960 MHz:	9 dBi
Gain @ 1710 – 2700 MHz:	8.5 dBi
Gain @ 3400 – 4200 MHz:	11 dBi

# \*Antenna gain measured with polarisation aligned standard antenna

### GAIN (EXCLUDING CABLE LOSS): Wi-Fi Antenna



### Gain⁺ in dBi

7 dBi is the peak gain across all bands from 2400 - 2500 MHz and 5000 - 7200 MHz

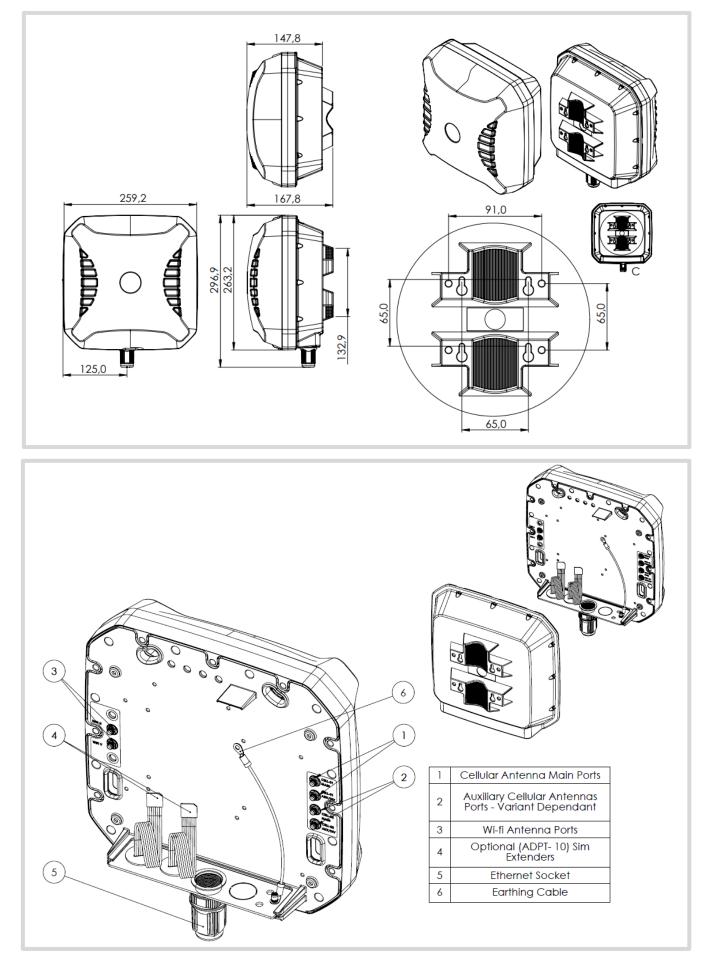
Gain @ 2400 - 2500 MHz:	3 dBi
Gain @ 5000 – 7200 MHz:	7 dBi

\*Antenna gain measured with polarisation aligned standard antenna

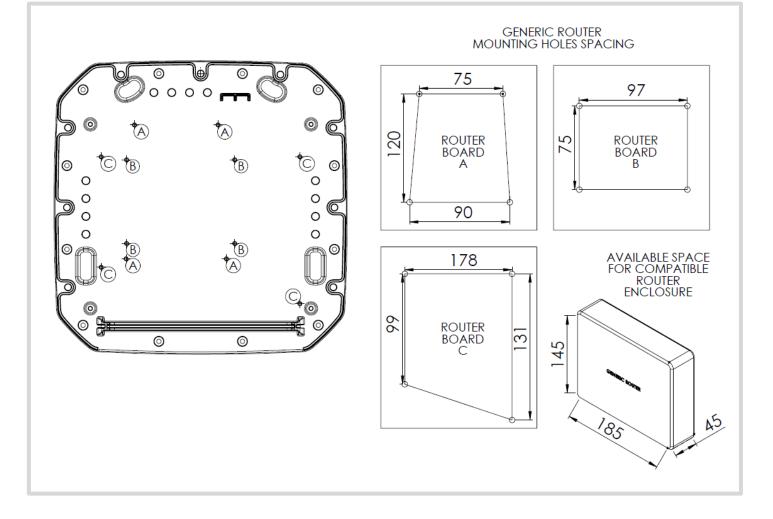
\*VSWR measured without a cable.



# **Technical Drawings**

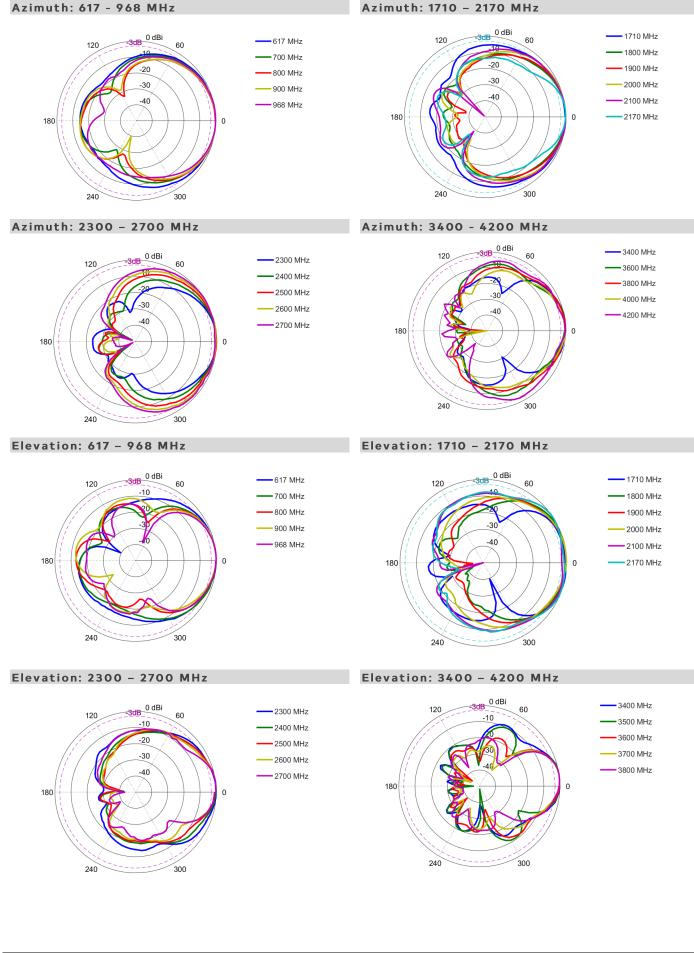




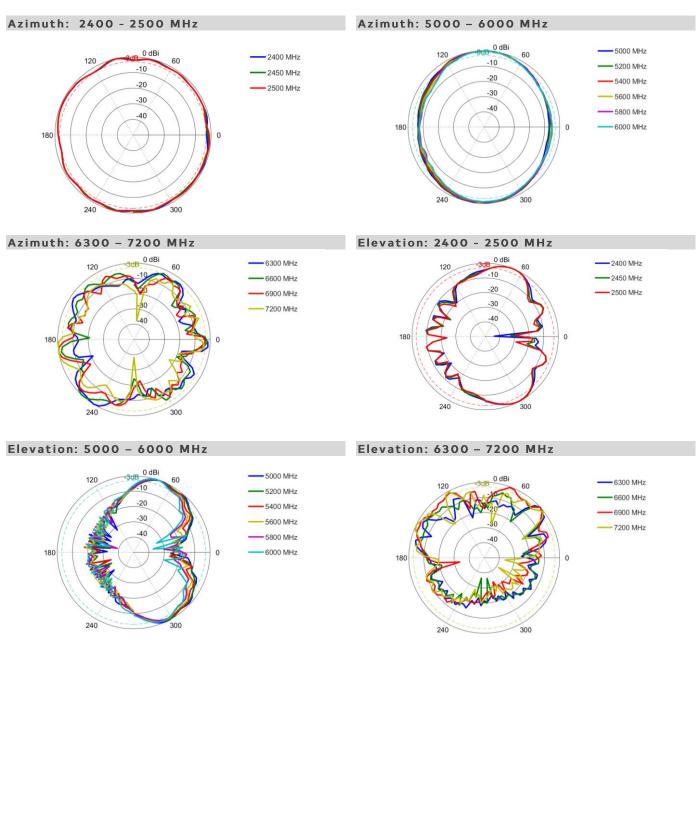


# **Radiation Patterns – Cellular**





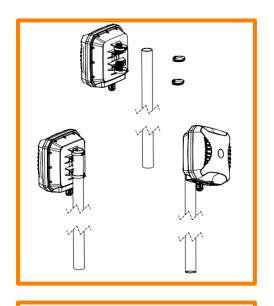
# Radiation Patterns – Wi-Fi



1



# **Mounting Options**




### Pole Mount

Pole mounting bracket using pipe clamps (included)

# Wall Mount

Wall mounting bracket using knock-in screws (included)



### Window Mount\*

Pole/Wall mounting bracket using window suckers (included)

\* Window mounting using suckers is a temporary solution provided for convenience. Ensure that the grounding cable used is strong enough to double as a safety fallback. For sturdier long-term mounting, consider the wall/pole mount options.



# **Additional Accessories**



A-ADPT-010

SIM Extender

### Various fly leads/pigtails available

- A-CAB-156: 250mm RG178 MCX (M) to RA SMA (M) Cable Assembly
- A-CAB-157: 250mm RG178 MMCX (M) to RA SMA (M) Cable Assembly
- A-CAB-158: 250mm RG178 U.FL (M) to RA SMA (M) Cable Assembly
- A-CAB-159: 250mm RG178 RA SMA (M) to RA SMA (M) Cable Assembly
- A-CAB-160: 250mm RG178 RA RPSMA (M) to RA SMA (M) Cable Assembly
- A-CAB-161: 250mm 1.13mm Coaxial Cable MHF4 (F) to RA SMA (M) Cable Assembly

### CONTACT POYNTING

### Poynting Antennas (Pty) Ltd - Head Office

Unit 4, N1 Industrial Park, Landmarks Avenue, Samrand, 0157, South Africa Phone: +27 (0) 12 657 0050 E-mail: info@poynting.tech International Email: sales-global@poynting.tech

### **Poynting Europe**

Regus Business Center Neue Messe Riem Kronstadter Straße 4 81677 München Germany Phone: +49 89 7453 9002 E-mail: sales-europe@poynting.tech

#### **Poynting USA**

1804 Owen Court, Suite 104, Mansfield, TX 76063 USA **Phone: +1** 817 533-8130 **E-mail:** sales-us@poynting.tech