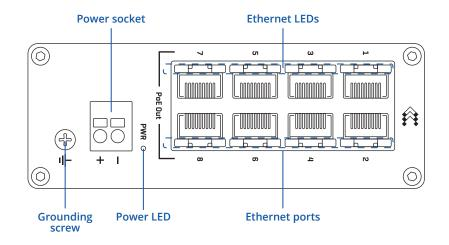




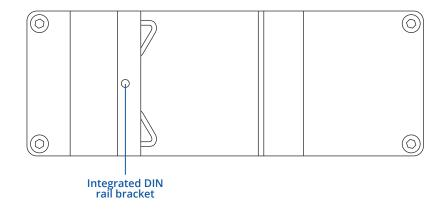


HARDWARE

FRONT VIEW



BACK VIEW

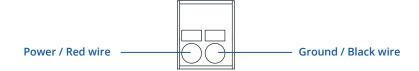


RJ45 LED MEANING

Orange LED on: link established 10/100 Mbps Orange LED blinking: active connection



POWER SOCKET PINOUT





FEATURES

| ETHERNET | |
|---------------------------------|---|
| Ethernet | 8 x ETH ports, 10/100 Mbps, supports auto MDI/MDIX crossover |
| IEEE 802.3 series standards | 802.3i, 802.3u, 802.3ab, 802.3x, 802.3az |
| POE OUT | |
| PoE ports | Port 1 - 8 |
| PoE standards | 802.3af and 802.3at compliant PSE ports, over spare pairs - Mode B |
| PoE Max Power per Port (at PSE) | 30 W |
| Total PoE Power Budget (at PSE) | 240 W |
| PERFORMANCE SPECIFICATIO | DNS |
| Bandwidth (Non-blocking) | 20 Gbps |
| Packer buffer | 128 KB |
| MAC address table size | 2K entries |
| Jumbo frame support | 9216 bytes |
| POWER | |
| Connector | 2-pin industrial DC power socket |
| Input voltage range | 7 – 57 VDC, overvoltage protection: 60Vmax, reverse polarity protection: 80Vmax, surge protection: min 64.4V/max 71.2V breakdown voltage, 93.6V maximum reverse voltage @4.3A maximum reverse surge current, 1- Vin, 2-PGND |
| Power consumption | Idle: 1 W / Max: 2 W / PoE Max: 246 W |
| PHYSICAL INTERFACES | |
| Ethernet | 8 x RJ45 ports, 10/100 Mbps |
| Status LEDs | 1 x Power LED, 16 x ETH status LEDs |
| Power | 1 x 2-pin industrial DC power socket |
| Other | 1 x Grounding screw |
| PHYSICAL SPECIFICATION | |
| Casing material | Anodized aluminum housing and panels |
| Dimensions (W x H x D) | 113.1 x 41.2 x 74.6 mm |
| Weight | 280 g |
| Mounting options | DIN rail or wall mounting (additional kit needed), flat surface placement |
| OPERATING ENVIRONMENT | |
| Operating temperature | -40 °C to 75 °C |
| | |

Ingress Protection Rating IP30

REGULATORY & TYPE APPROVALS

Regulatory

CE, UKCA, RCM, FCC, IC, CB, EAC, UCRF

EMC EMISSIONS & IMMUNITY

| EMI IMMUNITY | EN 55032:2015+A11:2020; EN 55035:2017+A11:2020; EN IEC 61000-3-2:2019+A1:2021; EN 61000-3-3:2013+A1:2019+A2:2021; | |
|---|---|--|
| ESD | EN 61000-4-2:2009 | |
| Radiated Immunity | EN IEC 61000-4-3:2020 | |
| EFT | EN 61000-4-4:2012 | |
| Surge Immunity (AC Mains Power Port) | EN 61000-4-5:2014 + A1:2017 | |
| CS | EN 61000-4-6:2014 | |
| DIP | EN IEC 61000-4-11:2020 | |
| SAFETY | | |
| Store double | 150 (2200 1/2010 | |

Standards IEC 62368-1:2018



STANDARD PACKAGE*

- TSW040
- QSG (Quick Start Guide)
- Packaging box



* Standard package contents may differ based on standard order codes.

CLASSIFICATION CODES

HS Code: 851762 HTS: 8517.62.00

For more information on all available packaging options - please contact us directly.

AVAILABLE VERSIONS

| HARDWARE VERSION | SUPPORTED FREQUENCIES | STANDARD ORDER CODE / PACKAGE CONTAINS |
|------------------|-----------------------|---|
| TSW040 ***** | N/A | TSW040000010 / Standard package without PSU |



TSW040 SPATIAL MEASUREMENTS

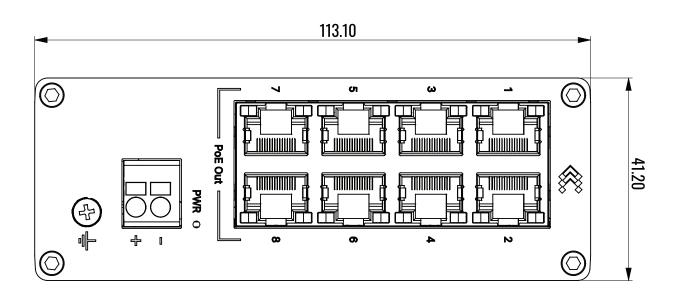
MAIN MEASUREMENTS

| W x H x D dimensions for TSW040: | | | |
|----------------------------------|------------------------|--|--|
| Device housing*: | 113.1 x 41.2 x 74.6 mm | | |
| Box: | 118.5 x 45.7 x 79.5 mm | | |

*Housing measurements are presented without screws; for measurements of other device elements look to the sections below.

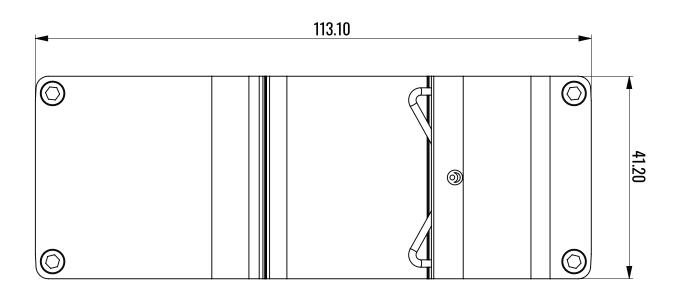
FRONT VIEW

The figure below depicts the measurements of TSW040 and its components as seen from front view:



REAR VIEW

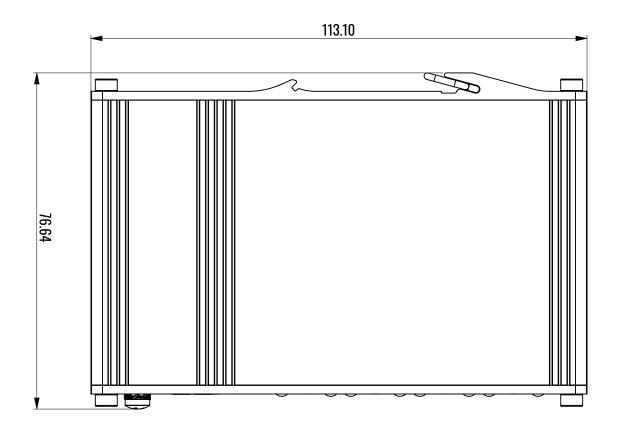
The figure below depicts the measurements of TSW040 and its components as seen from the rear view:





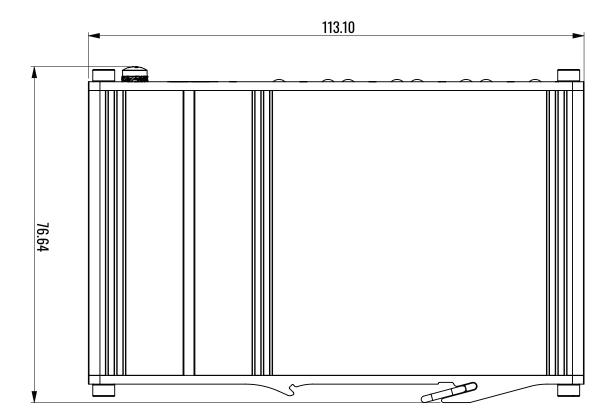
LEFT VIEW

The figure below depicts the measurements of TSW040 and its components as seen from the left panel side:



RIGHT VIEW

The figure below depicts the measurements of TSW040 and its components as seen from the right panel side:





MOUNTING SPACE REQUIREMENTS

The figure below depicts an approximation of the device's dimensions when cables are attached:

